

# **PROGRAMME GUIDE**

# Diploma in Early Childhood Care and Education

'A learner should not apply for appearing at the term-end examination of any course without getting registered for he same and that if he does so, his result would not be declared and the onus shall be on him.



School of Continuing Education Indira Gandhi National Open University Maidan Garhi, New Delhi-110 068 The candidates are required to opt only such the Study Centre as is activiated for the programme. As far as possible, the University will allot the Study Centre opted by the candidate. However, the University may change the Study Centre at its convenience without concurrence of the student at any time.

You are requested to go through this Guide carefully before you proceed to the course material. It is further suggested that whenever you have a question to ask us, do look into the Guide. You will most likely find the answer to your question. If you do not, get in touch with your Regional Centre for information.

Printed material is your backbone. Our study material is prepared by teams of experts keeping in view the interest of the learner group. Each course has a Course Development Committee headed by the Vice-Chancellor and other distinguished academics and professionals involved in the course preparation. The course material is written in such a manner that the students can study it by themselves with a little assistance from our Counsellor at the Study Centres. Further, text books and reference books arc available in the libraries attached to the Study Centres and Regional Centres. Therefore, students will have no need for any cheap or condensed guides for following courses of IGNOU. In fact these may harm them. Hence, the University strongly advises the students not to take recourse to such type of guides.

# **MATERIAL PRODUCTION**

Mr. Arvind Kumar Asstt. Registrar (Publication) SOCE, IGNOU, New Delhi

October, 2018 (Revised)

© Indira Gandhi National Open University, 2018

All rights reserved. No part of this work may be reproduced in any form, by mimeograph or any other means, without permission in writing from the Indira Gandhi National Open University, New Delhi.

Further information on Indira Gandhi National Open University courses may be obtained from the University's office at Maidan Garhi, New Delhi-110 068 or the official website of IGNOU at www.ignou.ac.in

Printed and published on behalf of the Indira Gandhi National Open University, New Delhi by Director (SOCE)

Laser Composed by: Rajshree Computers, V-166A, Bhagwati Vihar, (Near Sector-2, Dwarka), Uttam Nagar, New Delhi-110059

Printed at

# CONTENTS

	Page N	los.
1.	Introduction to the University	
2.	Introduction to the Programme	
3.	Programme Structure	
4.	Mode of Education	
5.	Coursewise Details	
6.	Instructions Regarding Project Work	
7.	Study Centres	
8.	Evaluation	
9.	Other Useful Information	
10.	Some Useful Addresses	
11.	Regional Centre Codes and Addresses	
12.	Some Forms for Your Use	
13.	Previous Years Questions Papers	
14.	IGNOU Policy Regarding Sexual Harassment at the Workplace	
15.	Student Satisfaction Survey	

Dear Learner,

Welcome to the Diploma Programme in Early Childhood Care and Education offered by the Indira Gandhi National Open University (IGNOU). We are sure that you will find the programme interesting, informative and useful.

IGNOU offers its programmes through the distance education mode. Many of you may be familiar with correspondence education. Does distance education mean the same? If not, then what is the difference?

Since you are new to this programme of study as well as the distance education mode of learning, it is natural that you may have many doubts and queries in the beginning as well as at different stages of learning. At such times you may need a person to look into your problems. Or you may feel like sending some queries/letters to clarify your doubts. It is also possible that for some reason you may hesitate to do so. It may, therefore give you a feeling of isolation. This Programme Guide is an attempt to help you overcome this feeling of isolation and also to answer some of your queries. It seeks to give you an overview of the Diploma Programme in Nutrition and Child Care as well as help you understand the distance education mode of learning. It aims to give you useful guidelines about study materials, assignments, term-end examination and counselling sessions.

# 1. INTRODUCTION TO THE UNIVERSITY

The Indira Gandhi National Open University was established in September 1985 under an Act of Parliament. Its aim is to develop a flexible education system in the country. The primary emphasis is on development of courses relevant to our present day society, using innovative methods in imparting education, flexibility and involvement of all sections of society in the educational system. IGNOU aims to provide opportunities to all who want to have access to education, irrespective of restrictions with regard to place and time.

The significant features of IGNOU that make it different from the conventional Universities are the following :

- relaxed entry rules;
- study according to the student's own pace and convenience;
- study at the student's own place;
- flexibility in choosing a combination of courses from a wide range of disciplines and
- use of modern educational and communication technology including radio, TV, audio and video tapes and satellite in imparting education.

These unique features promote an openness as regards the educational system, making this an "Open University".

The University functions with the objectives of :

- providing opportunities for higher education to large segments of the population and, thereby, seeking to achieve the educational well-being of the community;
- providing access to higher education to the disadvantaged groups and individuals, opening up opportunities for upgrading knowledge and skills;
- bringing higher education to the doorsteps of all those who look for it;
- providing high quality education at the University level, and
- promoting both national integration and integrated development of the human personality.

IGNOU has adopted the distance education mode of instruction. Distance education uses the multi-media approach towards education which distinguishes it from correspondence education. In correspondence education, instruction is solely through the print material whereas in the distance education mode, teaching and learning takes place through various channels-print material, audio and video programmes and counselling sessions at Study Centres. Thus, there is a strong focus on student support services (i.e. services in addition to the print material), in the distance education mode of education. Student support services are provided by the University through a network of Study Centres located allover the country. You will come to know about each of these aspects of distance education system with reference to the Diploma in Early Childhood Care and Education, in detail, in the subsequent sections of this Programme Guide.

# 2. INTRODUCTION TO THE PROGRAMME

This Diploma Programme in Early Childhood Care and Education gives you in-depth theoretical as well as practical knowledge related to early childhood care and education. This Programme is a unique holistic package that aims to help the learners to develop and augment the knowledge, attitudes and skills necessary for fostering the development of young children (from birth to six years of age) who may be in various settings such as in the ECCE centres or at home. Research in neuroscience has established that the early years are critical for the development of the brain. Lack of healthy and safe environments, inadequate nutrition, lack of stimulation and opportunities for learning can have a long lasting negative impact on the development of the child. On the other hand, adequate nutrition, sound health, stimulation and opportunities for learning has a multiplier positive impact on children's development, in the short term and long term.

This programme equips the learner to foster the holistic development of young children by providing opportunities for their all round development. It is a programme of continous knowledge and skill upgradation for those working in the sector of Early Childhood Care and Education. The programme will be of interest to functionaries and teachers working with children in the birth to six age group in diverse settings, such as creches, preschools, pre-primary classes, nursery schools, anganwadis and balwadis. It will also be of use to those wishing to set up early childhood care and education centres or managing such centres, parents and others interested in knowing about the development of the children.

This one year Diploma programme is not a teacher education programme recognized by National Council of Teacher Education.

The specific objectives of the Diploma Programme are to enable the learner:

- to develop an understanding about the needs and rights of children with emphasis on the socio-cultural context of childhood;
- to understand the development of children from birth to six years of age;
- to plan play activities for fostering development of young children;
- to know the health and nutritional needs of young children and to be able to evaluate a diet with respect to its nutritional adequacy;
- to be able to identify common childhood illnesses, take care of the sick child and take preventive measures;
- to interact with the community and impart simple health, nutrition, preschool education and early childhood care and education messages;
- to identify children with special needs, provide early stimulation and take preventive action;
- to gain and augment their knowledge and develop skills and attitudes required for working with young children in ECCE centres in various settings in the field;
- to critically reflect upon one's practices as an ECCE practitioner and modify them to suit children's backgrounds;
- to make the discourse of ECCE available to a wider section of society by exposing people to the need for ECCE and ways of fostering children's development.

Eligibility: The Programme is open to all learners who have cleared the 10+2 examination or its equivalent.

**Duration:** The Programme duration is one year but you are allowed to take up to four years to complete the programme, as per your convenience.

Medium of Instruction: The Programme is available in English, Hindi and Tamil medium.

**Programme Fee:** the Programme fee is Rs. 2400/- (Rupees Two Thousand Four Hundred only). It is to be paid in one installment at the time of admission. If you pay the tuition fees once, you continue to be on our rolls, even if you take more than one year to complete the Diploma. However, the fee is valid only up to four years from the date of admission. Besides, it is valid for only the Diploma in Early Childhood Care and Education. Fees once paid are not refundable on any account whatsoever, nor are they transferable.

# **3. PROGRAMME STRUCTURE**

The following table gives an overview to the programme structure and credit weightage:

	Course Title	Course Code	Credits	Nature of Course
1)	Organizing Child Care Services	DECE-1	8	Theory : 6 credits Practical : 2 credits
2)	Child Health and Nutrition	DECE-2	8	Theory : 6 credits Practical : 2 credits
3)	Services and Programmes for Children	DECE-3	8	Theory : 6 credits Practical : 2 credits
4)	Project Work-Working With Young Children in a Child Care Setting	DECE-4	8	Practical : 8 credits

The Diploma Programme is worth 32 credits and comprises four Courses of8 credits each. In IGNOU terminology, one credit is equivalent to 30 hours of the learner's study time. So an 8 credit Course should take you 240 study hours to complete. This includes the time taken for you to understand the print m~terial, view and listen to the related video and audio cassettes, attend counselling sessions and complete the practical work related to the Course. Thus the entire Programme is worth  $240 \times 4 = 960$  hours of your study time. Of course, you must bear in mind that this is an average estimate.

# 4. MODE OF EDUCATION

The Programme uses the print material, atidio and video cassettes and counselling sessions as the media for instruction.

# 4.1 Print Material

Properly planned self-instructional print material is the mainstay of this Diploma. As a student of the Diploma Programme, the print material you would receive would be in the form of 25 printed booklets i.e. 20 Blocks, 3 Practical Manuals and 1 Project Manual. The Blocks themselves consist of 3-6 Units each. The Units of each Block have a certain thematic unity and are arranged in a logical sequence.

As you go through the Blocks, you would see that each Unit has a "structure". This structure indicates the components of the Unit-its sections and sub-sections. So you get an overview of what each Unit has to offer.

The "Introduciim:" tells you what to expect in the Unit and includes its objectives. This gives you an idea of what you should aim to achieve while studying the Unit. This is followed by the main body of the Unit which is divided into various sections and sub-sections. The "Let Us Sum Up" section towards the end surnmarizes the information contained in the Unit, while the "Glossary" provides a list of difficult wordl, phrases or terms and their meaning. Interspersed throughout the Unit are "Check Your Progress Exercises". These are for you to work through as you go tirrough the Unit. Answers to these exercises are given at the end of each Unit. However, in certain cases these exercises are in the form of activities to be carried out by you, for which plicit answers may not be provided; however hints are given.

# 4.2 Audio and Video Programmes

While the print material is, by and large, complete in itself, some concepts and their applications have been explained th.rough the audio and video programmes as well, to facilitate better comprehension and understanding. The experience of learning through different media is interesting and useful as well. Thus the audio and video programmes will be of great benefit to you as supplements to the print material. If you make use of the audio and video components along with the print material, you will be able to understand the subject matter better, prepare for practical work and apply the concepts explained through the print material more effectively in the day-to-day situations. This is particularly true with regard to planning and carrying out play activities with children, making play materials and organizing child care centres.

In view of the above, we strongly recommend that you view and listen to video and audio cassettes related to this Diploma. However, listening to and viewing audio and video programmes is optional. You could complete the programme of study by just studying the printed course material provided.

# 4.3 Counselling Sessions

While the print material and the audio and video programmes are self-explanatory and we have tried to anticipate your questions and difficulties and tackled them therein, it is likely that you may still have some doubts and some clarifications to seek. The counselling sessions are organized at the Study Centre with this in mind. Through these you get a chance to talk to subject matter experts, who are also called counsellors in the distance education system, and fellow leaners of the programme of study.

Counselling sessions will be very different from the usual classroom teaching or lectures. Your counsellors will not be delivering lectures or speeches. The counselling sessions will be discussion oriented where the counsellor and the learners share their views on the subject and the learners seek clarifications for their doubts and comprehend some of the complex ideas or difficult issues. The counsellors will try to help you overcome your difficulties (academic as well as personal) which you face while studying for the Diploma. Besides, some of the audio and video cassettes related to the programme will be played. Therefore, it is very important that you study the related course material before you go to attend the counselling sessions. Unless you have gone through the Units/Blocks, there may not be much to discuss. During the counselling sessions try to concentrate on the relevant and the most important issues (it is quite likely that some minor issues may distract your attention and you may not have time to discuss the major problems). Also try to understand each other's points of view, without making the session a seminar or a debate. You may also establish personal contact with your fellow participants to get mutual help for academic purposes. Try to get the maximum possible help from your counsellors.

The counselling sessions will be conducted at your Study Centre. You will be told about the counselling schedule in advance so that you know the Blocks that will be taken up for discussion during the counselling session on a particular day. Study the Blocks that will be taken up during the session before attending the same.

Attending the counselling sessions will prove to be of tremendous help to you. We strongly recommend that you attend as many counselling sessions as you can. However, attending counselling

# sessions is optional. You can complete the Diploma Programme without attending any counselling session.

The details about the number of counselling sessions for each Course of the Diploma Programme are given in Section 6.

# Some Useful Studying Tips

The Diploma and the system that offers it are relatively new. It is quite likely that some of you may be wondering how to complete this programme successfully.

It should not be difficult for you to complete this Diploma Programme if you plan your work schedule sufficiently carefully. If you practise a somewhat systematic way of studying the materials, much of your task will become easy. We can give you a few suggestions to make your studies easy and interesting.

We understand that adult learners have many domestic and social commitments to attend to. But it is possible to steal some time regularly for your studies. Convince your colleagues and affectionate family members that you need some privacy to study and stick to a regular time table. As soon as you receive the first set of your reading materials, start working on them. Do not postpone studying the materials.

For obvious reasons, print material is the plimary form of instructional material, although there are audio and video programmes and counselling sessions also. Naturally, you will have to concentrate mainly on the printed Blocks we send you, which will give you enough information to prepare for the final examinations satisfactorily.

Read the Units carefully and note down the important points. You can use the space in the broad margin of the printed pages for making notes and writing your comments. Try to answer "Check Your Progress" questions. Please remember, the answers to these questions are not to be sent to us. Their purpose is to enable you to evaluate your own performance and to keep you on the right track. That is why they are called 'Self-check' questions. They will enable you to check whether you have comprehended what you have read. If you are not satisfied with your answers, see where you have gone wrong. At times, it is possible that you may have a better answer than the one we have presented. In any case, they will help you reinforce the infonnation/knowledge you gain through your first reading of the text.

# 5. COURSEWISE DETAILS

A brief description of the four Courses along with their objectives are given in an outline form in this Section. The outline mentions the Block and Unit titles and the content of the Practical Manuals related to the first three Courses and the Project Manual for the fourth Course, in brief.

As you know, the Diploma Programme comprises four Courses. The first three Courses comprise theory and practical components. The fOUI1h Course is mainly practical in nature. The theoretical concepts for the first three Courses are deal t with in . Blocks' and the practical work is described in the Practical Manuals. The fourth Course comprises a Project Manual. A brief description of the four Courses is as follows.

# **DECE-1 ORGANIZING CHILD CARE SERVICES**

To foster the development of young children, it is important to understand how children develop from one year to the next. In Course I you will read about the physical, motor, language, cognitive, social and emotional development of children. The Course will help you to develop an understanding about the needs and rights of children and give you a perspective on the socio-cultural context of childhood. You will also

read about ways of fostering children's development through play activities, and the basic principles of organizing creches, preschools and day care centres.

### **Block 1 Introduction to Child Care and Development**

- Unit 1 The Expelience of Childhood
- Unit 2 Basic Concepts in Child Development Unit 3 The principles of Development
- Unit 4 The Needs and Rights of Children
- Unit 5 The Importance of Play in Development

#### Block 2 The Child: Development in the First Twelve Months

- Unit 6 Prenatal Development and Care
- Unit 7 Physical, Motor and Sensory Development
- Unit 8 Cognitive Development: The Emergence of Thought
- Unit 9 Language Development: Learning to Speak
- Unit 10 Play Activities for Fostering Development

### **Block 3 The Child: Development During Toddlerhood (13-36 months)**

- Unit 12 Physical and Motor Development: Increase in Mobility and Control
- Unit 13 Cognitive Development: Towards Mental Representation
- Unit 14 Language Development: From Words to Sentences
- Unit 15 Socio- Emotional Development: Expanding Relationships and the Emerging Self
- Unit 16 Play Activities for Fostering Development

#### **Block 4 The Child: Development During Preschool Years (3-6 years)**

- Unit 17 Developing Physical Strength and Motor Coordination
- Unit 18 Developing Cognitive Abilities and Understanding Concepts
- Unit 19 Enhancing Language Skills
- Unit 20 Social Relationships and Child Rearing

#### **Block 5 Play Activities for Preschoolers-1**

- Unit 21 Play Activities for Movement and Mobility
- Unit 22 Exploring the Environment
- Unit 23 Play Activities for Developing Cognitive Abilities and Some Concepts
- Unit 24 Furthering Language

#### **Block 6 Play Activities for Preschoolers-2**

- Unit 25 Fantasy, Story Telling and Dramatization
- Unit 26 Art for Children

- Unit 27 Rhythm: Music and Movement
- Unit 28 Nurturing Creativity

# **Block 7 Organizing a Child Care Centre**

- Unit 29 Child Care Services in India
- Unit 30 Planning the Curriculum
- Unit 31 Setting-up and Running the Centre
- Unit 32 Involving the Family and the Community
- Unit 33 Evaluation

### **Practical Manual**

It contains some practical exercises related to the Course content. You will find it useful to do them.

# **DECE-2 CHILD HEALTH AND NUTRITION**

This Course talks about the health and nutritional needs of young children. Good health and proper nutrition are prerequisites for optimum development. The Course material will help you to identify common childhood illnesses, take immediate care of the sick child and take preventive measures. You will learn the principles of planning balanced diets for infants, toddlers, preschoolers, and pregnant and lactating mothers. You will also study the major nutritional deficiency diseases and come to know about some major nutrition and health programmes in our country.

## **Block 1 Introduction to Nutrition and Health**

- Unit 1 The Meaning of Nutrition
- Unit 2 The Concept of Health
- Unit 3 Indicators of Health

## **Block 2 Basic Concepts in Nutrition**

- Unit 4 The Macronutrients-1 : Carbohydrates & Water
- Unit 5 The Macronutrients-2: Proteins & Fats
- Unit 6 The Micronutrients-I: Vitamins
- Unit 7 The Micronutrients-2: Minerals
- Unit 8 Planning Balanced Diets

## **Block 3 Nutrition and Health Care During Pregnancy and Lactation**

- Unit 9 Meal Planning for Pregnant and Lactating Women
- Unit 10 Health Care During Pregnancy
- Unit 11 Health Care During Intranatal and Postnatal Periods

## Block 4 Nutrition and Health Care During Infancy and Early Childhood

- Unit 12 Nutrition During Infancy
- Unit 13 Nutrition During Early Childhood
- Unit 14 Health Care of the Child

## **Block 5 Nutrition Related Disorders in Early Childhood**

- Unit 15 Major Deficiency Diseases-I: PEM & Xerophthalmia
- Unit 16 Major Deficiency Diseases-2: Anaemia & Iodine Deficiency Disorders
- Unit 17 Other Nutritional Disorders

### **Block 6 Nutrition and Health Programmes**

- Unit 18 Major Nutrition Programmes
- Unit 19 Major Health Programmes
- Unit 20 Assessment of Nutritional Status

## Block 7 Common Childhood Illnesses, Their Prevention & Management-l

- Unit 21 Caring for the Sick Child
- Unit 22 Some Disorders of the Alimentary System
- Unit 23 Some Disorders of the Respiratory System
- Unit 24 Infections of the Mouth and Throat
- Unit 25 Some Infections of the Eyes

### Block 8 Common Childhood Illnesses, Their Prevention & Management-2

- Unit 26 Common Diseases of the Skin
- Unit 27 Common Problems of the Ears
- Unit 29 Lumps and Swellings
- Unit 30 First Aid

#### **Practical Manual**

It contains practical exercises related to the Course content. You will find it useful to do them.

# **DECE-3 SERVICES AND PROGRAMMES FOR CHILDREN**

Through this Course you will come to know about the services available in our country for children, and the organizations working for the development of children. Reading through this Course will also enable you to know about children with disabilities, to be alert to early symptoms indicative of disability, to be able to take care of disabled children within the setting of the preschool or the creche and to take preventive action. This Course will also help to strengthen your skills of interacting with the community and to be able to impart simple health, nutrition and preschool education messages.

#### **Block 1 Services for Children**

- Unit 1 Early Childhood Care and Education in Perspective
- Unit 2 Some Theoretical Orientations in Early Childhood Education
- Unit 3 Organizations for Children

## **Block 2 Children with Special Needs-l**

Unit 4 Introduction to Special Needs

- Unit 5 Services for Special Children
- Unit 6 Helping Parents Cope

# **Block 3Children with Special Needs-2**

- Unit 7 Children with Mental Retardation
- Unit 8 Children with Physical Disabilities
- Unit 9 Children with Behavioural Problems
- Unit 10 Children with Visual Impairment
- Unit 11 Children with Hearing Impairment

# Block 4 Communicating with Parents and the Community

- Unit 12 Concept of Communication
- Unit 13 Some Methods of Communication
- Unit 14 Some Strategies in Communication
- Unit 15 Some Communication Aids
- Unit 16 Some Themes and Messages in ECCE

# Block 5 Managing Children's Programmes: Some Perspectives

- Unit 17 Basics of Management
- Unit 18 Obtaining Funds and Formulating a Budget
- Unit 19 A Case Study ICDS Programme
- Unit 20 A Case Study Mobile Creches

# **Practical Manual**

It contains practical exercises related to the Course content. You will find it useful to do them.

# DECE-4 PROJECT WORK: WORKING WITH YOUNG CHILDREN IN A CHILD CARE SETTING

The Project Work forms the fourth Course of the Diploma. We anticipate that through this Course you will be able to experience the "feel" of working with children in a preschool setting.

The details regarding how the Project Work is to be carried out are specified in the Project Manual. However, some salient information about carrying out the Project Work is provided in Section 6.

# List of Audio Programmes available in English and Hindi to Date for the Diploma Programme

- 1) Organizing Child Care Services: An Overview
- 2) Setting Up and Managing a Child Care Centre
- 3) A Conversation with the Editor of the Course 'Organizing Child Care Services'

# List of Video Programmes available in English and Hindi to Date for the Diploma Programme

- 1) How to plan a Good Preschool Centre or a Creche
- 2) Narrating Stories to Children
- 3) Let's Make Play Material Parts I, II, III and IV
- 4) A Day with Toddlers in a Creche Parts I, II and III.
- 5) Shishu Grah Mein Bachchon Ke Sath Ek Din Parts I, II and III
- 6) Kahani Kaise Sunayen Part I and II

These are the programmes that have been prepared till date. Please check with your Study Centre for information regarding further audio and video programmes prepared.

# **Counselling Sessions**

The number of counselling sessions for each Course of the Diploma Programme are as follows:

DECE-1: 10 sessions, DECE-2: 10 sessions,

DECE-3: 10 sessions, DECE-4: 10 sessions

You will be informed about the detailed programme and dates of the counselling sessions by your study Centre.

# **6** INSTRUCTIONS REGARDING PROJECT WORK

Given below are some important and useful instructions for Project Work. So read them carefully.

For the Project Work, you will be placed in a nursery school/preschool for 30 working days and required to carry out play activities with the children there. Further details regarding the duration of Project Work are stated in the Project Manual.

The play activities you plan and carry out have to be based on the broad parameters indicated in the Project Manual. The format for writing the Activity Plan and the Report of each play activity is also described in the Manual. You need to refer to the Project Manual at each step of the Project.

The Activity plans and the Reports of all the play activities must be compiled as a Project File.

For the duration of the Project Work, you will be attached to a Guide. This will be a teacher from the Nursery School where you will be placed for the project Work.

You would be interacting with your Guide daily during your placement because of her significant role. The Guide would approve your play activities before you carry them out in the preschool, observe you as you carry out the play activities and, subsequently, give you feedback. She will also guide you in terms of writing the Report of each play activity. She will be evaluating your play activities as well.

There will also be a Counsellor with whom you can interact with regard to the Project Work. This person will be available on the dates as would be given to you in the counselling schedule. However, interacting with the Counsellor is optional. You may wish to go to her/him for further guidance or if there some problems which neither you nor your Guide are able to solve.

If you wish to complete the Diploma Programme in one academic year, then you are required to finish your Project Work and submit the Project File latest by 15th Dec of that year. However, if you wish to take longer than one year to complete the Diploma, you may choose to do the Project Work in the subsequent years, in the four year period. What you have to remember is that your Project File must reach IGNOU latest by 15st December of your fourth year of enrolment.

There will be three levels of evaluation of your Project Work:

- a) On-the spot evaluation by the Guide (i.e. the nursery teacher) of each activity that you conduct.
- b) On-the-spot evaluation of three predetermined activities by the Principal of the nursery school.
- c) Evaluation of the Project File containing Activity Plans and Reports of all the activities. This will be done by the faculty of Women's Education Unit of the School of Continuing Education of IGNOU at Maidan Garhi, New Delhi or by a panel of experts identified by them.

You will read more about evaluation of the Project Work in the Project Manual.

Project work is an integral part of this Diploma Programme. Successfully completing it is essential for award of the Diploma.

The Principal of the nursery school/preschool where you have been placed and the Guide will certify, '. through the form at Annexure I of the Project Manual, that bonafide work has been done by you at the nursery school/preschool for the requisite period. This form must accompany the copy of the Project File that you submit for evaluation. The Annexure 3 will specify the marks awarded to you by the Guide and the Principal for the various activity sessions.

You must prepare two copies of the Project File. The original copy must come to Registrar, Student Registration and Evaluation Division. IGNOU, Maidan Garhi, New Delhi-110068, accompanied by the forms given at Annexures I and 3 of the Project Manual (DECE-4). If you have identified the nursery school yourself then you will also need to attach Annexure 6 of the Project Manual (DECE-4). Keep the second copy of the Project tile with yourself for reference.

If you have any problem which your Regional Centre and Study Centre are unable to handle, you could contact us directly. We would also welcome feedback regarding Project Work. So feel free to write to us.

# FOR ALL DETAILS REGARDING PROJECT WORK, PLEASE REFER TO THE PROJECT MANUAL.

# 7 STUDY CENTRES

You will be allotted a Study Centre by the Regional Centre. This Centre will be your point of contact with the University as regards the Diploma Programme. Your Study Centre will provide you with facilities and services i such as:

Counselling;

Audio-visual equipment and ancillary facilities for using that equipment;

Room for meetings and interviews:

Reception and information services: and

Common room and refreshment facilities wherever possible.

# **Major Functions of Study Centres**

- i) **Counselling:** Counselling represents an important aspect of the open university system. Each Study Centre will have a Coordinator to look after the administrative function. There will be Counsellors in different subjects to provide face-to-face counselling and guidance to you in the Courses of your study. You will be informed about the detailed programme of counselling sessions by the Study Centre.
- ii) **Library:** All regular Study Centres will have a library containing relevant course materials, reference books as well as audio and video materials specially prepared for each Course.
- iii) **Inflammation and Advice:** You will be given relevant information on administrative and related matters by the Coordinator and secretarial staff at the Study Centre.
- iv) Audio and Video Support: The Study Centre will be provided with audio and video equipment to help you make use of the audio and video cassettes prepared for different Courses.
- v) **Interaction with Fellow Students:** In the Study Centres you will have an opportunity to interact with fellow students. This may lead to the formation of self-help groups.

If you do not receive information about your allotted study Centre by the beginning of the academic year, please get in touch with your Regional Centre. The list of IGNOU Regional Centres along with their addresses is given at Annexure I of this Programme Guide.

# 8 EVALUATION

# 8.1 Evaluation of Theory Courses - DECE - 01, 02 and 03

The evaluation in theory courses consists of two parts: (i) continuous evaluation through assignments, and ii) term-end examination. Each course has one assignment. In the final result, the assignment of a course carries 30% weightage white 70% weightage is given for term-end examination. University follows grading system for continuous evaluation as well as term-end examination. It is done on a five-point scale using .letter grades, A,B,C,D,E. The University has decided to provide numerical marking also in the grade card and award of division for the Diploma Programme .

The following is the scheme of awarding divisions:

I Division	-	60% and above
II Division	-	50% to 59.9%
Pass	-	35% to 49.9%
Unsuccessful	-	Below 35%

The notional correlates of the letter grades and percentage of marks are as under:

Letter Grade	Qualitative Value	Point Grade	Equivalent % of numerical marks
А	Excellent	5	70% and above
В	Very Good	4	Above 55% and below 70%
С	Good	3	Above 45% and below 55%
D	Satisfactory	2	Above 35% and below 45%
Е	Unsatisfactory	1	Less than 35%

# You are required to score at least 35% marks (Grade D) separately in continuous evaluation (assignment) and term-end examination of each course.

## 8.1.1 Term-end Examination

As stated earlier, term-end examination is the major component of the evaluation system of theory courses and it carries 70% weightage in the final result. You must fill and send the term-end examination form within the prescribed dates as mentioned abroad:

The terminal written examination may comprise:

- essay-type questions testing analytical and conceptual comprehension.
- case materials/problem-solving activities/practical questions.
- short answer questions and objective questions.

Sample question papers for DECE-01, 02 and 03 are given at Annexure II. These will give your some idea about the kind of questions you may expect in the term-end examination. However, this is only to orient you towards the kind of questions asked. There could be variations in the format of question papers.

There is one term-end examination paper for each Course, i.e., you will have to clear three papers towards completing the Diploma Programme. Each paper is of three hours duration.

You may appear for term-end examination of one or more Courses at a time. Please note that normally examinations in all the three Courses will be held two times every year - first in June, and the second in December. However, in the first year of admission you can take the examination for any or all Courses only in December of that year and not in June. In the subsequent years of enrolment, you can take the examination in June and/or December of that year, till your registration remains valid.

In case you fail to get a pass score (35% marks) in the Term-end Examination, you will be eligible to reappear at the next Term-end Examination for that course within the total span of the programme i.e. four years.

## **Eligibility for Term-End Examination**

To be eligible to appear in the Term-end Examination in any course, you are required to fulfil the following conditions.

- 1) You should have submitted the assignments for the respective course.
- 2) You should have submitted the examination form in time (which is explained later).
- 3) Your registration for the programme should be valid.
- 4) You should have paid the required examination fee for all the courses, for which you are appearing in the examination.

## **Examination Date Sheet**

Examination date sheets (Schedule which indicates the date and time of examination for each Course) are sent to all the Study Centres approximately 5 months in advance. The same is also notified through IGNOU Newsletter from time to time. Thus, normally, the date sheet for June examinations is sent in the month of January/February and for December examination in the month of July/August. You are advised to see whether there is any clash in the examination dates of the courses you wish to take, i.e. examination of any two courses you wish to take are scheduled on the same day at the same time. If there is any clash, you are advised to choose one of them in that examination and the other course in the next examination (i.e., June or December as the case may be).

# **Examination Form**

It is an essential pre-requisite for you to submit the Examination Form for taking examination in any course. Copies of the examination forms are available at Study Centres/Regional Centres/ Student Registration and Evaluation Division at Headquarters. Sample of examination form is printed in this Programme Guide .

# **Examination Fee**

Examination fee of Rs. 150/- per course is required to be paid through Bank Draft in favour of IGNOU payable at Delhi. The examination forms are available at all the Study Centres and Regional Centres. Students can also submit on-line examination form as per guidelines through IGNOU website at www.ignou.ac.in.

# **Examination Centre**

Normally, the study centre is the examination centre. However, a student is required to fill the exam centre code in the examination form. For this purpose you are advised to go through the list of study centres available in the Student Handbook and Prospectus/Programme Guide. In case any student wishes to take examination at a particular centre, the code of the chosen centre can be filled up as examination centre code. However, if the examination centre chosen by a student is not activated, the university will allot another examination centre under the same Region.

# Date of Submission of Examination Forms

Dates for Submission of Exam Forms				
FOR JUNE TEE	LATE FEE	FOR DEC. TEE	LATEFEE	Submission of Exam Form
1 March to 30 April	NIL	1 Sept. to 31 Oct.	NIL	ONLY AT THE CONCERNED REGIONAL CENTRE UNDER
1 May to 10 May	₹ 1000/-	1 Nov. to 10 Nov.	₹ 1000/-	WHICH YOUR EXAMINATION CENTRE FALLS

# To avoid discrepancies in filling up the examination form/hardship in appearing in the term-end examination, students are advised to:

- 1) remain in touch with your Study Centre/Regional Centre/SRE Division for change in schedule of submission of examination form/ fee, if any.
- 2) Fill up the examination form for next term-end examination without waiting for the result of the previous term-end examination and also fill up the form for the courses for which result is awaited.
- 3) Fill up all the particulars carefully and properly in the examination form to avoid rejection/delay in processing of the form.
- 4) Retain proof of mailing/submission of examination form till you receive examination half ticket.

## **Issue of Examination Hall Ticket**

University issues Examination Hall Ticket to the students atleast two weeks before the commencement of Term-end Examination. The same could also be downloaded from the Universiy's website www.ignou.ac.in. In case any student fails to receive the Examination Hall Ticket within one week before the commencement of the examination, the student can download the hall ticket from the website and approach the exam centre for appearing in the exam.

## **Early Declaration of Results**

In order to facilitate the students who have got offer of admission and/or selected for employment etc. and are required to produce marks-sheet/grade card by a specified given date, they may apply for early processing of their answer scripts and declaration of the results for this purpose. The students are required to apply in the specified format available on the University website with a fee of Rs. 500/- per course through Bank Draft drawn in favour of IGNOU) alongwith the attested photocopy of the offer of admission/ employment offer. The students may submit their requests for early declaration of results before the commencement of the term-end examination i.e., before 1st June and 1st December respectively, The University in such cases will make arrangements for processing the answer scripts and declare the result as a special case, possibly in a month's time from the date of examination.

## **Re-evaluation of Answer Script(s)**

The students who are not satisfied with the marks / grade secured by them in the Term-end Examination can apply for re-evaluation within one month from the date of declaration, i.e. the date on which the results are made available on the University website, on payment of Rs. 750/- per course in the prescribed application form available on the University website. The better of the two results (original marks/grades and re-evaluated marks/grades) will be considered and the revised marks/grades shall re incorporated in the student's records as applicable and the revised grade card/marks sheet will be sent to the students within one month from the receipt of application. Re-evaluation is not permissible for Project Work, Practical, Assignments & Seminars etc.

# 8.1.2 Assignments

Assignments constitute the continuous evaluation. The submission of assignment is compulsory. The marks that you get in your assignments will be counted in your final result

You have to complete the assignment within the due dates specified in the assignments booklet. You will not be allowed to appear for the term-end examination for any course if you do not submit the assignment in time for that course. If you appear in term-end examination without submitting the assignments, the result of term-end examination would be liable to be cancelled.

The main purpose of assignment is to test your comprehension of the learning materials you receive from us and also to help you get through the courses. The evaluators/counsellors after correcting the assignments send them back to you with their comments and marks. The comments guide you in your study and help in improving it. The content provided in the printed course materials should be sufficient for answering the assignments. Please do not worry about the non-availability of extra reading materials for working on the assignments. However, if you have easy access to other books, you may make use of them. The assignments are designed in such a way as to help you concentrate mainly on the printed course materials and exploit your personal experience.

# For each course you have to do one assignment which will be evaluated by the counsellor of your study centre.

Whenever you receive a set of material and assignments, check them immediately and ask for missing pages, if any, from Material Production and Distribution Division (IGNOU, Maidan Garhi, New Delhi-110068).

The assignment response should be complete in all respects. Before submission you should ensure that you have answered all the questions of the assignment. Incomplete assignment responses may affect your grades adversely.

You have to submit your assignment response sheets to the Coordinator of the Study Centre assigned to you. After evaluation, assignments will be sent back to you with comments and marks (grade).

The University/Coordinator of the Study Centre has the right not to entertain or reject the assignments submitted after the due date. You are, therefore, advised to submit the assignments before the due date.

Do not forget to get back your duly evaluated assignment alongwith a copy of the assessment sheet containing comments of the evaluator on your performance. This may help you in attempting the term-end examination.

For your own record, retain a copy of assignment response, which you submit to the Coordinator. If you do not get back your duly evaluated assignment along with a copy of assessment sheet containing comments of evaluator on your assignment within a month after submission, please try to get it personally from your study centre.

If you do not get pass grade in any assignment, you have to submit it again. To get fresh assignment you should write to **Registrar, MPDD, IGNOU, Maidan Garhi, New Delhi -110068.** However, once you get the pass grade in an assignment, you cannot re-submit it for improvement of grade. Assignments are not subject to re-evaluation except for factual errors, if any, committed by the evaluator. The discrepancy noticed by you in the evaluated assignment should be brought to the notice of the Coordinator of the Study Centre, so that the correct score is forwarded by him to the Student Registration and Evaluation Division at Headquarters. Score communicated by the student centre through any mode other than the award list will not be acceptable to the University for taking your score of assignment, on your record.

In case, you find that the score indicated in the assignment sheet of your Tutor marked assignment has not been correctly reflected or is not entered in your grade card, you are advised to contact the Coordinator of your study centre with a request to forward correct award list to your Regional Centre / SED Division at the Headquarters.

Do not enclose or express doubts for clarification, if any, about study material or assignment along with the assignment. Send your doubts in a separate cover to the Director of the School of Continuing Education at IGNOU, Maidan Garhi, New Delhi -110068. Give your complete enrolment number, name, address, title of the Course, and the number of the Unit or the assignment, etc. on top your letter.

- 1) Write your Enrolment Number, Name, Full Address, Signature and Date on the top hand corner of the first page of your response sheet.
- 2) Write the Programme Title, Course Code, Course Title, Assignment Code and Name your Study Centre on the left hand corner of the first page of your response sheet.

## Course Code and Assignment Code may be reproduced from the assignment.

The top of the first page of your response sheet should look like this:

••••••	ENROLMENT NO.:
PROGRAMME TITLE:	NAME:
COURSE CODE:	ADDRESS:
	••••••
COURSE TITLE:	••••••
ASSIGNMENT CODE:	SIGNATURE:
STUDY CENTRE:	DATE :

# All Tutor Marked Assignments are to be submitted at the study centre assigned to you.

- 3) Read the assignments carefully and follow the specific instructions, if any, given on the assignment itself about the subject matter or its presentation.
- 4) Go through the study material. Make some points regarding the question and then rearrange those points in a logical order and draw up a rough outline of your answer.' While answering an essay type question, give adequate attention to introduction and conclusion. The introduction must provide a brief interpretation of the question and how you propose to develop it. The conclusion must summarise your response to the question. Make sure that the answer is logical and coherent, and has clear connections between sentences and paragraphs. The answer should be relevant to the question given in the assignment. Make sure that you have attempted all the main points of the question. Once you are satisfied with your answer, write down the final version neatly and underline the points you wish to emphasize. While solving numericals, use proper format and give working notes wherever necessary.
- 5) Use only foolscap size paper for your response and tie all the pages carefully. Avoid using very thin paper. Allow a 4 cm margin on the left and at least 4 lines in between each answer. This may facilitate the evaluator to write useful comments in the margin at appropriate places.
- 6) Write the responses in your own hand. Do not print or type the answers. Do not copy your answers from the Units/Blocks sent to you by the University. If you copy, you will get zero marks for the respective question.
- 7) Do not copy from the response sheets of other students. If copying is noticed, the assignments of such students will be rejected.
- 8) Write each assignment separately. All the assignments should not be written in continuity.
- 9) Write the question number with each answer.
- 10) The completed assignment should be sent to the Coordinator of the Study Centre allotted to you. Under any circumstances do not send the tutor marked response sheets to the Student Evaluation Division at Headquarters for evaluation.
- 11) After submitting the assignment at the Study Centre get the acknowledgement from the Coordinator on the prescribed assignment remittance-cum-acknowledgement card.
- 12) In case you have requested for a change of Study Centre, you should submit your Tutor Marked Assignments only to the original Study Centre until the change of Study Centre is notified by the University.
- 13) If you find that there is any factual error in evaluation of your assignments e.g. any portion of assignment response has not been evaluated or total of score recorded on assignment response is incorrect, you should approach the coordinator of your study centre for connection and transmission of correct score to headquarters.

# 8.2 Evaluation of Project Work

Some norms about evaluation of Project Work have explained under Section 7. As you know, there are three levels of evaluation of the Project Work, two of which comprise on-the-spot evaluation in the nursery school and the third pertains to evaluation of practical record in the form of Project File at the Headquarters. The on-the-spot evaluations at the nursery school is referred to as 'external evaluation' and evaluation of Project File at headquarters is referred to as 'internal evaluation'. The on-the-spot external evaluation comprises 70 per cent of the total weightage for the Project Work and the Internal evaluation of Project File carries the remaining 30 percent weightage. To successfully complete the Project Work, you must score at least grade 'D', i.e., 35 per cent marks, separately with respect to on-the-spot evaluation as well as evaluation of Project File.

If you do not score 35% marks in either of these two components, you will have to the Project Work again. The University also reserves the right to moderate the marks you receive for external evaluation of Project Work, if it is so required.

Further details about the evaluation of Project Work have been explained in the Project Manual.

# 8.3 Gold Medal

The University awards a Gold Medal to the candidate who is a topper in the Courses and has successfully completed each Course in the first attempt. The first attempt here does not mean that you have to clear all the Courses within the first year of admission. It means that you have to clear the examination in the first attempt, which may be made any time during the four years of enrolment in the Diploma Programme.

# **9 OTHER USEFUL INFORMATION**

# **Re-admission**

The students who are not able to clear their programme within the maximum duration allowed can take readmission for additional 1 year in continuation of the earlier duration in selected programmes. The student has to make payment per course on pro-rata basis. The details of pro-rata fee and the Re-admission Form is available at the Regional Centre for the courses which the student has not been able to complete. For further details please see the website.

# IGNOU Newsletter

The University publishes the IGNOU Newsletter three times a year in English as well as in Hindi. It is mailed to each student free of cost. All the important information relevant to the student is published in this newsletter.

## **Reservation of Seats**

The University provides reservation of seats for scheduled castes, scheduled tribes and physically handicapped students as per the Government of India rules.

## **Scholarships and Reimbursement of Fees**

Reserved categories, viz. scheduled castes/scheduled tribes and physically handicapped students, have to pay the fees at the time of admission to the University along with other students.

Physically handicapped students admitted to IGNOU are eligible for Government of India scholarships. They are advised to collect the scholarship form from the Directorate of Social Welfare or office of the Social Welfare Officer of the concerned state government and submit the filled-in forms to them through the concerned Regional Director of IGNOU.

Similarly, for reimbursement of programme fees, SC/ST students have to submit their scholarship forms to Directorate of Social Welfare or the Social Welfare Officer of the respective state government through the concerned Regional Director.

## **Change or Correction of Address**

In case there is any correction or change in your address, you are directed to make use of the form at Annexure IV and address it to the Regional Director concerned who will forward the request, after verifying the student's signature to the SR&E Division, IGNOU Maidan Garhi, New Delhi. The form can also be downloaded from IGNOU website, www.ignou.ac.in. Normally it takes four to six weeks to effect the change. Therefore, you are advised to make your own arrangements to redirect the mail to the changed address during this period.

# **Change of Study Centre**

For the purpose of change of Study Centre, you have to send a request to the Director of your Regional Centre. Request for change of Study Centre is normally accepted subject to availability of seat for the programme at the new centre asked for.

# **Change of Region**

When you want transfer from one Region to another, you have to write to that effect to the Regional Centre from where you seek a transfer, marking copies to the Regional Centre where you would like to be transferred to, and to the Registrar, SR&E Division, IGNOU, Maidan Garhi, New Delhi. The Regional Director from where you are seeking the transfer will transfer all records to the Regional Centre where you seek transfer under intimation to you and Registrar, SR&E Division, IGNOU, New Delhi. The records are normally sent by Registered Post to guard against loss in postal transit.

### **Simultaneous Registration**

Students who are already enrolled in a programme of one year or longer duration can also simultanously register themselves for any certificate programme of 6 months duration. However, if there is any clash of dates of counselling or examination schedule of the two programmes taken, the University will not be position to make adjustment.

## Miscellaneous

The University reserves the right to change the rules detailed in this Programme Guide. However you will be informed about those changes through supplementary circulars well in advance.

Please file all letters that the University sends you, and keep the Programme Guide and the Supplements Progamme Guide (if any) handy. A record of your progress is maintained at the University. However, you must maintain your own record for comparisons, if needed.

All types of communication (letters, application, etc.) are attended to as soon as we can. It is, therefore, desirable that you make your letters brief and precise. If your letters present irrelevant details or/and are written in ambiguous and objectionable language, our responses to your queries will invariably get delayed.

Before you write to us to answer your queries, do look into this Programme Guide. We may already have answered your query/queries.

Do follow our instructions carefully.

Do write to us if you have any difficulties or problems in working through this Programme.

You are also advised to get in touch with the Coordinator of your Study Centre for timely information.

# **10. SOME USEFUL ADDRESSES**

1)	Non-receipt of study material, assignments and for fresh assignments	Registrar (MPDD) IGNOU, Maidan Garhi New Delhi-110068
2)	Examinations, Examination centres, results, and other exam related matters.	Registrar (SED) IGNOU Maidan Garhi New Delhi-110068
3)	Change of course/programme, Admissions, fees, scholarships, exam; schedule, Migration certificate and change of address.	Regional Director of your Region
4)	Counsellors and other problems relating to study centres.	Assistant Director (Student Affairs) Regional Services Division IGNOU, Maidan Garhi New Delhi-110068
5)	Purchasing of Audio/Video Tapes	Marketing Unit EMPC IGNOU, Maidan Garhi New Delhi-110068

You are advised to get in touch with the coordinator of your study centre for timely information.

S. N.	REGIONAL CENTRE, CODE AND NO OF LEARNER SUPPORT CENTRES	ADDRESS OF THE REGIONAL CENTRE TEL., FAX & E-MAIL	JURISDICTION
1.	AGARTALA RC CODE : 26	REGIONAL DIRECTOR, IGNOU REGIONAL CENTRE, M.B.B. COLLEGE COMPOUND P.O. AGARTALACOLLEGE TILLA AGARTALA-799 004 TRIPURA 0381-2519391 0381-2516714 0381-2516266 rcagartala@ignou.ac.in	STATE OF TRIPURA (DISTRICT: DHALAI, NORTH TRIPURA, SOUTH TRIPURA, WEST TRIPURA, GOMATI, KHOWAI, SEPAHIJALA, UNOKOTI)
2.	AHMEDABAD RC CODE : 09	REGIONAL DIRECTOR, IGNOU REGIONAL CENTRE, OPP. NIRMA UNIVERSITY SARKHEJ-GANDHINAGAR HIGHWAY CHHARODI AHMEDABAD - 382 481 GUJARAT 02717-242975-242976 02717-241579 02717-256458 02717-241580 rcahmedbad@ignou.ac.in	STATE OF GUJARAT (DISTRICT: AHMEDABAD, ANAND, BANASKANTHA, BHARUCH, DAHOD, GANDHINAGAR, MEHSANA, PATAN, SABARKANTHA, SURAT, VADODARA, VALSAD, DANG, KHEDA, NARMADA, NAVSARI, PANCHMAHAL, TAPI, ARAVALLI) DAMAN & DADRA NAGAR HAVELI (U.T.)
3.	AIZWAL RC CODE : 19	REGIONAL DIRECTOR, IGNOU REGIONAL CENTRE, HOUSE NO. YC-10 ROPHIRA BUILDING CHALTLANG DAWRKAWN AIZAWL - 796 012 MIZORAM 0389-2391692/2395260 0389-2391789 rcaizwal@ignou.ac.in	STATE OF MIZORAM (DISTRICT: AIZAWL, LUNGLEI, KOLASIB, MAMIT, SERCHHIP, SAIHA, CHAMPHAI, LAWNGTLAI)
4.	ALIGARH RC CODE : 47	REGIONAL DIRECTOR, IGNOU REGIONAL CENTRE, 3/310 MARRIS ROAD ALIGARH - 202 001 UTTAR PRADESH 0571-2700120/2701365 0571-2402147 rcaligarah@ignou.ac.in	STATE OF UTTAR PRADESH (DISTRICT: ALIGARH, BUDAUN, ETAH, ETAWAH, FIROZABAD, KASHIRAM NAGAR/KASGANJ, MAHAMAYA NAGAR/HATHRAS, MAINPURI)
5.	BANGALORE RC Code: 13	REGIONAL DIRECTOR, IGNOU REGIONAL CENTRE, NSSS KALYANA KENDRA 293, 39THCROSS, 8TH BLOCK JAYANAGAR	STATE OF KARNATAKA (DISTRICT: BANGALORE, BANGALORE RURAL, CHIKBALLAPUR, CHITRADURGA, DAVANAGERE, KOLAR, RAMANAGARA, SHIMOGA,

# 11. List of Regional Centres

		BANGALORE - 560 070 KARNATAKA 080-26654747/26657376 080-26639711 080-26644848 rcbangalore@ignou.ac.in	TUMKUR,RAMANAGARA, CHAMARAJANAGAR & CHIKMAGALUR DAKSHINA KANNADA, HASSAN, KODAGU, MANDYA, MYSORE, UDUPI)
6.	BHAGALPUR RC CODE: 82	REGIONAL DIRECTOR, IGNOU REGIONAL CENTRE, 3RD FLOOR, SUMAN PLAZA CENTRALJAIL ROAD, TILKAMANJHI BHAGALPUR BIHAR 812001 0641-2610055/2610066 0641-2610077 rcbhagalpur@ignou.ac.in	STATE OF BIHAR (DISTRICT: BHAGALPUR, BANKA, MUNGER)
7.	BHOPAL RC CODE : 15	REGIONAL DIRECTOR, IGNOU REGIONAL CENTRE, 12, ARERA HILLS BHOPAL BHOPAL-462 011 MADHYAPRADESH 0755-2578455/2578452 0755-2762524 0755-2578454 rcbhopal@ignou.ac.in	STATE OF MADHYA PRADESH (DISTRICT: ALIRAJPUR, BHIND, DATIA, HARDA, KHANDWA, MANDSAUR, NEEMUCH, RAJGARH, SHAJAPUR, BAWANI, BHOPAL, DEWAS, GUNA, HOSHANGABAD, JHABUA, KHARGONE, MORENA, RATLAM, SHEOPUR, VIDISHA, ASHOK NAGAR, BETUL, BURHANPUR, DHAR, GWALIOR, INDORE, RAISEN, SEHORE, SHIVPURI, UJJAIN, AGAR-MALWA)
8.	BHUBANESHWAR RC CODE: 21	REGIONAL DIRECTOR, IGNOU REGIONAL CENTRE, C - 1, INSTITUTIONAL AREA BHUBANESHWAR - 751 013 ODISHA 0674-2301348/2301250 0674-2301352 0674-2371457 0674-2300349 rcbhubaneswar@ignou.ac.in	STATE OF ODISHA (DISTRICT: ANGUL, BHADRAK, BARAGARH, BALASORE, CUTTACK, DEOGARH, DHENKANAL, GANJAM, GAJAPATI, JHARSUGUDA, JAJPUR, JAGATSINGHPUR, KHORDHA, KEONJHAR, KANDHAMAL, KENDRAPARA, MAYURBHANJ, NAYAGARH, PURI, SAMBALPUR, SUNDERGARH)
9.	BIJAPUR RC Code : 85	REGIONAL DIRECTOR, IGNOU REGIONAL CENTRE, ANANDA MAHAL OLD ZP OFFICE (EX OFFICE OF MP) BIJAPUR -586103 KARN ATAKA 08352-260006 9482311006 rcbijapur@ignou.ac.in	STATE OF KARNATAKA COVERING (DISTRICTS BAGALKOT, BIJAPUR, BIDAR, GULBARGA, KOPPAL, RAICHUR, YADGIR, HAVERI, GADAG, BELLARY, BELGAUM, DHARWAD) STATE OF MAHARASHTRA (DIS- TRICTS SOLAPUR, LATUR)
10.	CHANDIGARH RC Code : 06	REGIONAL DIRECTOR, IGNOU REGIONAL CENTRE, SCO 208 SECTOR 14 PANCHKULA- 134 109 HARYANA 0172-2590277,2590278 0172-2590208 0172-2590279 rcchandigarh@ignou.ac.in	STATE OF PUNJAB (DISTRICT: PATIALA, MOHALI, RUP NAGAR, FATEHGARH SAHEB), STATE OF HARYANA (DISTRICT: AMBALA, PANCHKULA), CHANDIGARH (U.T.)

11.	CHENNAI RC Code : 25	REGIONAL DIRECTOR, IGNOU REGIONAL CENTRE, PERIYAR THIDAL 84/1 EVK SAMPATH SALAI VEPERY CHENNAI-600007 <u>rcchennai@ignou.ac.in</u> 044-26618438 REGIONAL DIRECTOR,	STATE OF TAMILNADU (DISTRICT: CHENNAI, THIRUVALLUR, KANCHIPURAM, VELLORE, THIRUVANNAMALAI, KRISHNAGIRI, DHARMAPURI, SALEM, NAMAKKAL, VILLUPURAM, CUDDALORE, PERAMBALUR, NAGAPATTINAM), PUDUCHERRY(UT)
12.	RC CODE : 14	IGNOU REGIONAL CENTRE, IGNOU REGIONAL CENTRE, KALOOR COCHIN – 682017, KERALA Ph. Off–0484-2340203/2348189/2330891 Fax: 0484-2340204 E-MAIL : rccochin@ignou.ac.in	STATE OF KERALA (DISTRICT: ALAPPUZHA, ERNAKULAM, IDUKKI, KOTTAYAM, PALAKKAD, THRISSUR, LAKSHADWEEP (U.T.)
13.	DARBHANGA RC CODE : 46	REGIONAL DIRECTOR, IGNOU REGIONAL CENTRE, LALIT NARAYAN MITHILA UNIV. CAMPUS, KAMESHWAR NAGAR, NEAR CENTRAL BANK DARBHANGA-846004 BIHAR 06272-251862 06272-251833 06272-253719 rcdarbhanga@ignou.ac.in	STATE OF BIHAR (DISTRICT: BEGUSARAI, DARBHANGA, EAST CHAMPARAN, GOPALGANJ, SHEOHAR, SITAMARHI, SAMASTIPUR, MADHUBANI, MUZAFFARPUR & WEST CHAMPARAN)
14.	DEHRADUN RC CODE : 31	REGIONAL DIRECTOR, IGNOU REGIONAL CENTRE, NANOOR KHERA, TAPOVAN RAIPUR ROAD DEHRADUN - 248 008 UTTARAKHAND 0135-2789200 0135-2789205 0135-2789190 0135-2789180 rcdehradun@ignou.ac.in	STATE OF UTTARAKHAND (DISTRICT: DEHRADUN, PAURI, CHAMOLI, TEHRI, UTTARAKASHI, RUDRAPRAYAG, HARIDWAR, NAINITAL, ALMORA, PITHORAGARH, US NAGAR, CHAMPAWAT, BAGESHWAR)
15.	DELHI 1 RC CODE : 07	REGIONAL DIRECTOR, IGNOU REGIONAL CENTRE, PLOT NO J-2/1 BLOCK - B 1 MOHAN COOPERATIVE INDUSTRIAL ESTATE, MATHURA ROAD NEW DELHI-110044 DELHI 011-26990082/26990082-83 011-26058354 011-26990084 rcdelhi1@ignou.ac.in	STATE OF DELHI (COVERING AREAS OF MEHRAULI, CHANAKYAPURI, LODHICOLONY, SOUTH EXTENSION, R.K. PURAM, VASANT KUNJ, SAKET, GREEN PARK, LAJPAT NAGAR, GK., MALVIYA NAGAR, BHOGAL, ASHRAM, HAUZ KHAS, MUNIRIKA, OKHLA, SANGAM VIHAR, FRIENDS COLONY, BADARPUR), STATE OF HARYANA (DISTRICT: FARIDABAD, PALWAL)
16.	DELHI 2 RC CODE – 29	REGIONAL DIRECTOR, IGNOU REGIONAL CENTRE, GANDHI SMRITI & DARSHAN SAMITI, RAJGHAT NEW DELHI- 110002 DELHI 011-23392374/23392376 23392377/23392 737 011-26493257 011-23392375 rcdelhi2@ignou.ac.in	STATE OF DELHI (COVERING AREAS OF KARALA, PRAHLADPUR, BANAGAR, LIBASPUR, RAMA VIHAR, RANI BAGH, SULTAN PURI, BUD VIHAR, MANGOLPURI, PITAMPURA, JAHANGIR PURI, JHARODA MAJA, BURAI, DR. MUKHERJEE NAGAR, MODEL TOWN, SHAKURPUR, COLONY, GTB NAGAR, ASHOK VIHAR, SHASTRI NAGAR, CIVILLINES, YAMUNA VIHAR, NAND NAGRIBHR)

17.	DELHI 3 RC CODE : 38	REGIONAL DIRECTOR, IGNOU REGIONAL CENTRE, F-634-636 PALAM EXTENSION SHAHEED RAMPHAL CHOWK (NEAR SECTOR 7) DWARKA NEW DELHI-110077 DELHI 011-25088964 011-25088944 011-25088944 011-25088983 rcdelhi3@ignou.ac.in	STATE OF DELHI (COVERING AREAS OF MUNDKA, NANGLOI JAT, PEERAGARHI, PUNJABI BAGH, BAKARWALA, MEERABAGH, MOTI NAGAR, TILAK NAGAR, TILANGPUR KOTLA, VIKASPURI, SUBHASH NAGAR, UTTAM NAGAR, JANAKPURI, NAJAFGARH, MAHAVIR ENCLAVE, SAGARPUR, DWARKA, PALAM, PALAM FARMS, KAPASERA, DHAULA KUAN, NARAINA, MAHIPALPUR, MANSAROVAR GARDEN), STATE OF HARYANA (DISTRICTS: GURUGRAM, MEWAT)
18.	DEOGHAR RC CODE : 87	REGIONAL DIRECTOR, IGNOU REGIONAL CENTRE, MANDAKINI SADAN BASUWADIH, ROHINI ROAD DEOGHAR, JASIDIH JHARKHAND 814142 06432-34448,9234455958-957-975 rcdeoghar@ignou.ac.in	STATE OF JHARKHAND COVERING (DISTRICTS DEOGHAR, GODDA, SAHIBGANJ, PAKUR, DUMKA, JAMTARA & GIRIDIH)
19.	GANGTOK RC CODE : 24	REGIONAL DIRECTOR, IGNOU REGIONAL CENTRE, 5TH MILE TADONG NH-10-A BELOWCENTRAL REFERRAL HOSPITAL, EAST SIKKIM GANKTOK - 737 102 SIKKIM 0359-231102/270923,0359-231103 rcgangtok@ignou.ac.in	STATE OF SIKKIM (DISTRICT: EAST SIKKIM, WEST SIKKIM, NORTH SIKKIM, SOUTH SIKKIM)
20.	GUWAHATI RC CODE : 04	REGIONAL DIRECTOR, IGNOU REGIONAL CENTRE, HOUSE NO 71, GMCH ROAD CHRISTIAN BASTI, GUWAHATI GUWAHATI, ASSAM 781005 0361-2343771/2343785 0361-2343786 0361-2343784 rcguwahati@ignou.ac.in	STATE OF ASSAM (DISTRICT: KARBI ANGLONG (EAST), KARBIANGLONG (WEST), MORIGAON, DARRANG, KAMRUP, KAMRUP METROPOLITAN, NALBARI, BARPETA, BONGAIGAON, DHUBRI, SOUTH SALMARA- MANKACHAR, GOALPARA, KOKRAJHAR, BAKSA, UDALGURI, CHIRANG, DIMAHASAO, CACHAR, HAILAKANDI, KARIMGANJ)
21.	HYDERABAD RC CODE : 01	REGIONAL DIRECTOR, IGNOU REGIONAL CENTRE, PLOT NO 207, KAVURI HILLS PHASE II, NEAR MADHAPUR PS, JUBILEE HILLS (P.O.) HYDERABAD -500 033 TELANGANA 040-23117550-53 040-27152527,040-23117554 rchyderabad@ignou.ac.in	STATE OF TELANGANA (DISTRICT: ADILABAD, HYDERABAD, KARIM NAGAR, KHAMMAM, MEDAK, MAHABOOB NAGAR, NALGONDA, NIZAMABAD, RANGA REDDY, WARANGAL)
22.	IMPHAL RC CODE : 17	REGIONAL DIRECTOR, IGNOU REGIONAL CENTRE, ASHA JINA COMPLEX NORTH A.O.C. IMPHAL - 795 001 MANIPUR 0385-2421190/2421191 0385-2421192 rcimphal@ignou.ac.in	STATE OF MANIPUR (DISTRICT: BISHNUPUR, CHURACHANDPUR, CHANDEL, IMPHALEAST, IMPHAL WEST, SENAPATI, TAMENGLONG, THOUBAL, UKHRUL, KAKCHING, TENGNOUPAL, KAMJONG KANGPOKPI, JIRIBAM, NONEY, PHERZAWL)

23.	ITANAGAR RC CODE : 03	REGIONAL DIRECTOR, IGNOU REGIONAL CENTRE, 'HORNHILL COMPLEX' 'C' SECTOR (NEAR CENTRALSCH.) NAHARLAGUN, PAPUM PARE ITANAGAR - 791 110 ARUNACHAL PRADESH 0360-2351705/2247536 0360-2247538 0360-2350990 rcitanagar@ignou.ac.in	STATE OF ARUNACHAL PRADESH (DISTRICT: ANJAW, CHANGLANG, EAST KAMENG, EAST SIANG, KURUNG KUMEY, KARADADI, LONGDING LOHIT, LOWER DIBANG VALLEY, LOWER SUBANSIRI, PAPUM PARE, TAWANG, TIRAP, UPPER DIBANG, UPPER SUBANSIRI, UPPER SIANG, WEST KAMENG, WEST SIANG)
24.	JABALPUR RC CODE: 41	REGIONAL DIRECTOR, IGNOU REGIONAL CENTRE, 2ND FLOOR, RAJSHEKHAR BHAVAN RANI DURGAVATI VISHVAVIDYALAYA CAMPUS, PACHPEDHI JABALPUR - 482 001 MADHYAPRADESH 0761-2600411/2609896 0761-2609919 rcjabalpur@ignou.ac.in	STATE OF MADHYA PRADESH (DISTRICT: ANNUPUR, BALAGHAT, CHHINDWARA, DINDORI, JABALPUR, KATNI, MANDLA, NARSHINGAPUR, SEONI, SHAHDOL, SIDDHI, SINGRAULI, UMARIA, DAMOH, PANNA, SAGAR, CHHATTARPUR, REWA, SATNA, TIKAMGARH)
25.	JAIPUR RC CODE: 23	REGIONAL DIRECTOR, IGNOU REGIONAL CENTRE, 70/79, SECTOR - 7 PATEL MARG, MANSAROVAR JAIPUR - 302 020 RAJASTHAN 0141-2785730/2785427 0141-2396427,0141-2785763 0141-2784043 rcjaipur@ignou.ac.in	STATE OF RAJASTHAN (DISTRICT: AJMER, ALWAR, BARAN, BHARATPUR, BHILWARA, BUNDI, CHITTORGARH, CHURU, DAUSA, DHOLPUR, HANUMUNGARH, JAIPUR, JHALAWAR, JHUNJHUNU, KARAULI, KOTA, SAWAIMADHEPUR, SIKAR, SRIGANGANAGAR & TONK)
26.	JAMMU RC CODE: 12	REGIONAL DIRECTOR, IGNOU REGIONAL CENTRE, GOVT. SPMR COLLEGE OF COMMERCE AUROBINDO BLOCK, 1ST FLOOR CANAL ROAD JAMMU - 180 001 JAMMU & KASHMIR 0191-2579572/2546529 0191-2502921,0191-2585154 rcjammu @ignou.ac.in	STATE OF JAMMU & KASHMIR (JAMMU REGION - DISTRICT: DODA, JAMMU, KATHUA, KISHTWAR, POONCH, RAJOURI, RAMBAN, REASI, SAMBA, UDHAMPUR)
27.	JODHPUR RC CO DE:88	REGIONAL DIRECTOR IGNOU REGIONAL CENTRE, PLOT NO. 439 PALLINK ROAD OPP. KAMALANAGAR HOSPITAL JODHPUR RAJASTHAN 342008 0291-2755424,0291-2751524 0291-2756579 rcjodhpur@ignou.ac.in stu dentsrcjodhpur@ignou.ac.in	STATE OF RAJASTHAN COVERING (DISTRICTS: JODHPUR, BARMER, JAISALMER, RAJASMAND, UDAIPUR, BIKANER, JALORE, SIROHI, NAGOUR, DUNGARPUR, PALI, PRATAPGARH, BANSWARA)
28.	JORHAT RC CODE: 37	REGIONAL DIRECTOR IGNOU REGIONAL CENTRE JANAMBHUMI BUILDING TULSHI NARAYAN SARMAH PATH NEAR NEHRU PARK JORHAT - 785001 ASSAM 0376-2301116,0376-2301115/2301114 rcjorhat@ignou.ac.in	STATE OF ASSAM (DISTRICT: NAGAON, GOLAGHAT, JORHAT, SIVASAGAR, DIBRUGARH, TINSUKIA, LAKHIMPUR, DHEMAJI, SONITPUR, BISWANATH, CHARAIDEO, HOJAI & MAJULI)

29.	KARNAL	REGIONALDIRECTOR	
	RC CODE: 10	IGNOU REGIONAL CENTRE 06 SUBHASH COLONY NEAR HOMEGUARD OFFICE KARNAL - 132 001 HARYANA 0184-2271514/2260075 0184-2254621,0184-2255738 rckarnal@ignou.ac.in	STATE OF HARYANA (DISTRICT: BHIWANI, FATEHABAD, HISAR, JHAJJAR, JIND, KAITHAL, KARNAL, KURUKSHETRA, MAHENDRAGARH, PANIPAT, REWARI, ROHTAK, SIRSA, SONIPAT, YAMUNANAGAR)
30.	KHANNA RC CODE: 22	REGIONAL DIRECTOR IGNOU REGIONAL CENTRE I.T.I. BUILDING BULEPUR (DISTRICT LUDHIANA) KHANNA - 141 401 PUNJAB 01628-229993/237361 01628-238632,01628-238284 rckhanna@ignou.ac.in	STATE OF PUNJAB (DISTRICT: GURDASPUR, AMRITSAR, TARN TARAN, KAPURTHALA, JALANDHAR, HOSHIARPUR, SBS NAGAR/NAWANSHAHR, BARNALA, SANGRUR, BATHINDA, MANSA, MUKTSAR, LUDHIANA, FEROZEPUR, FARIDKOT, MOGA)
31.	KOHIMA RC CODE: 20	REGIONAL DIRECTOR IGNOU REGIONAL CENTRE NEAR MOUNT HERMON SCHOOL DON BOSCOHR.SEC SCHOOL ROAD KENUOZOU KOHIMA - 797 001 NAGALAND 0370-2260366/2260167 0370-2241968,0370-2260216 rckohima@ignou.ac.in	STATE OF NAGALAND (DISTRICT: KOHIMA, DIMAPUR, WOKHA, MOKOKCHUNG ZUNHEBOTO, TUENSANG LONGLENG KIPHIRE, MON, PEREN, PHEK)
32.	KOLKATA RC CODE: 28	REGIONAL DIRECTOR IGNOU REGIONAL CENTRE BIKASH BHAWAN, 4TH FLOOR NORTHBLOCK SALT LAKE, BIDHAN NAGAR KOLKATA - 700091 WEST BENGAL 033-23349850 033-23592719/23589323 (RCL) 033-24739393,033-23347576 rckolkata@ignou.ac.in	STATE OF WEST BENGAL (DISTRICT: KOLKATA, NORTH 24 PARAGANAS, SOUTH 24 PARAGANAS, PURBA MEDINIPUR, PASCHIM MEDINIPUR, BANKURA, HOWRAH, HOOGHLY, PURULIA, BURDWAN, NADIA)
33.	KORAPUT RC CODE: 44	REGIONAL DIRECTOR IGNOU REGIONAL CENTRE DISTRICT AGRICULTURE OFFICE RD BEHIND WOMEN'S COLLEGE AT/PO/DISTTKORAPUT 764 020 ODISHA 06852-251535 06852-251535,06852-252503 rckoraput@ignou.ac.in	STATE OF ODISHA (DISTRICT: KORAPUT, MALKANGIRI, RAYAGADA, NABARANGPUR, KALAHANDI, NUAPADA, BOLANGIR, SONEPUR, BOUDH)
34.	LUCKNOW RC CODE: 27	REGIONAL DIRECTOR IGNOU REGIONAL CENTRE 5-C/INS-1, SECTOR - 5 VRINDAVAN YOJNA, TELIBAGH LUCKNOW 226029 UTTAR PRADESH 0522-2442832 rclucknow@ignou.ac.in	STATE OF UTTAR PRADESH (DISTRICT: AMETHI, AURAIYA, BAHRAICH, BALRAMPUR, BANDA, BARABANKI, BAREILLY, BASTI, CHITRAKUT, FAIZABAD, FARUKHABAD (FATEHGARH), FATEHPUR, GONDA, HAMIRPUR, HARDOI, JALAUN(ORAI), JHANSI, KANNAUJ, KANPUR RURAL, KANPUR URBAN, KAUSHAMBI, LAKHIMPUR(KHERI), LALITPUR, LUCKNOW, MAHOBA, PILIBHIT, RAEBAREILY, SHAHJANANPUR, SHRAVASTI, SIDHARTHNAGAR, SITAPUR, UNNAO)

35.	MADURAI	REGIONAL DIRECTOR	STATE OF TAMIL NADU (DISTRICT:
	RC CODE: 43	IGNOU REGIONAL CENTRE SIKKANDAR CHAVADI ALANGANALLUR ROAD MADURAI 625 018 TAMIL NADU 0452-2380775/2380733 0452-2380588 rcmadurai@ignou.ac.in	COIMBATORE, DINDIGUL, ERODE, KARUR, MADURAI, NILGIRIS, PUDUKKOTTAI, RAMANATHAPURAM, SIVAGANGA, THANJAVUR, THENI, THIRUVARUR, TIRUCHIRAPPALLI, TIRUPUR, VIRUDHUNAGAR, ARIYALUR)
36.	MUMBA I RC CODE: 49	REGIONAL DIRECTOR IGNOU REGIONAL CENTRE 2nd AND 3rd FLOOR KAPPEESH BUILDING, M. G. ROAD OPP TO MULUND RLY. STATION MULUND (WEST), MUMBAI- 400 080 MAHARASHTRA 022-25925540/25923159 022-25925411 rcmumbai@ignou.ac.in	STATE OF MAHARASHTRA (DIS- TRICT: MUMBAI, THANE, RAIGAD, RATNAGIRI, PALGHAR, MUMBAI SUBURBAN)
37.	NA GPUR RC CODE: 36	REGIONAL DIRECTOR IGNOU REGIONAL CENTRE "GYAN VATIKA" 14, HINDUSTAN COLONY AMARAVATI ROAD NAGPUR -440 033 MAHARASHTRA 0712-2536999,2537999 0712-2022000 0712-2538999 rcnagpur@ignou.ac.in	STATE OF MAHARASHTRA (DIS- TRICT: AKOLA, AMRAVATI, BHANDARA, BULDHANA, CHANDRAPUR, GADCHIROLI, GONDIA, HINGOLI, NAGPUR, NANDED, PARBHANI, WARDHA, WASHIM, YAVATMAL)
38.	NOIDA RC CODE: 39	REGIONAL DIRECTOR IGNOU REGIONAL CENTRE C-53 SECTOR 62 INSTITUTIONAL AREA NOIDA - 201 305 UTTAR PRADESH 0120-2405012/2405014 0120-2405013 rcnoida@ignou.ac.in	STATE OF UTTAR PRADESH (DISTRICT: GAUTAMBUDH NAGAR, GHAZIABAD, MEERUT, BAGHPAT, BULANDSHAHR, HAPUR, SAHARANPUR, MUZAFFARNAGAR, BIJNOR, SHAMLI, AMROHA, MORADABAD, SAMBHAL RAMPUR, AGRA, MATHURA) STATE OF DELHI(MAYUR VIHAR PH- I & II, MAYUR VIHAR EXTN., VASUNDHARAENCLAVE, EAST DELHI)
39.	PANAJI RC CODE: 08	REGIONAL DIRECTOR IGNOU REGIONAL CENTRE H. NO. 1570 NEAR P&T STAFF QUARTERS ALTO PORVORIM P.O. 403 521 GOA 0832-2414553,0832-2414550 rcpanaji@ignou.ac.in	STATE OF GOA (DISTRICT: NORTH GOA, SOUTH GOA), STATE OF KARNATAKA (DISTRICT: UTTARA KANNAD), STATE OF MAHARASHTRA (DISTRICT: SINGDHDURG)
40.	PATNA RC CODE: 05	REGIONAL DIRECTOR IGNOU REGIONAL CENTRE 2ND FLOOR, BISCOMAUN TOWER WEST GANDHI MAIDAN, PATNA-800 001 BIHAR 0612-2219539/2219541 0612-2687042 0612-2219538 rcpatna@ignou.ac.in	STATE OF BIHAR (DISTRICT: ARWAL, BHOJPUR, BUXAR, JEHANABAD, LAKHISARAI, NALANDA, PATNA, SHEIKHPURA, VAISHALI, SIWAN, SARAN, ROHTAS, KAIMUR, NAWADA, GAYA, AURANGABAD, JAMUI)

41.	PORT BLA IR RC CODE: 02	REGIONAL DIRECTOR IGNOU REGIONAL CENTRE KANNADA SANGHA BUILDING NEAR SYNDICATE BANK 18, TAGORE ROAD, MOHANPURA PORT BLAIR - 744 101 ANDAMAN & NICOBAR ISLANDS 03192-242888/230111,03192-230111 rcportblair@ignou.ac.in n	ANDAMAN & NICOBAR ISLANDS [U.T.] (DISTRICT: NORTH & MIDDLE ANDAMAN, SOUTH ANDAMAN, NICOBAR)	
42.	PUNE RC CODE: 16	REGIONAL DIRECTOR IGNOU REGIONAL CENTRE MSFC BUILDING, 1ST FLOOR 270, SENAPATI BAPAT ROAD PUNE - 411 016 MAHARASHTRA 020-25671867/25651321 020-25880091,020-25671864 rcpune@ignou.ac.in	STATE OF MAHARASHTRA (DIS- TRICT: NANDURBAR, DHULE, JALGAON, AURANGABAD, NASIK, JALNA, AHMADNAGAR, BEED, PUNE, OSMANABAD, SANGLI, SATARA, KOLHAPUR)	
43.	RAGHUNATH GANJ RC CODE: 50	REGIONAL DIRECTOR IGNOU REGIONAL CENTRE BAGAN BARI NEAR DENABANK, FULTALA MURSHIDABAD RAGHUNATHGANJ WEST BENGAL-742 225 03483-271555/271666 03483-271666,03483-271666 rcraghunathganj@ignou.ac.in	STATE OF WEST BENGAL (DISTRICT: MURSHIDABAD, BIRBHUM, MALDA)	
44.	RA IPUR RC CODE: 35	REGIONAL DIRECTOR IGNOU REGIONAL CENTRE IGNOU COMPLEX HOUSING BOARD COLONY, KACHNA POST: SADDU RAIPUR -492 014 CHHATTISGARH 0771-2428285 / 5056508 0771-2445839 0771-2583578,0771-2445839 rcraipur@ignou.ac.in	STATE OF CHHATTISGARH (DISTRICT: BILASPUR, DHAMTARI, DURG, JANJGIR-CHAMPA, JASHPUR, KANKER, KAWARDHA, KORBA, KORIYA, MAHASAMUND, RAIGARH, RAIPUR, RAJNANDGAON, SURAJPUR, SARGUJA, BALOD, BALODBAZAR, BALRAMPUR, BEMETARA, GARIABANDH, MUNGELI, DANTEWADA, BASTAR, KONDAGAON, NARAYANPUR, BIJAPUR, SUKMA)	
45.	RAJKOT RC CODE: 42	REGIONAL DIRECTOR IGNOU REGIONAL CENTRE SAURASHTRA UNIVERSITY CAMPUS RAJKOT 360005 GUJARAT 0281-2572988 0281-2561449,0281-2571603 rcrajkot@ignou.ac.in	STATE OF GUJARAT (DISTRICT: RAJKOT, KACHCHH, JAMNAGAR, PORBANDAR, JUNAGADH, AMRELI, BHAVNAGAR, SURENDRANAGAR, DEV-BHOOMI DWARKA, GIR- SOMNATH, BOTAD, MORBI), DIU (U.T.)	
46.	RANCHI RC CODE: 32	REGIONAL DIRECTOR IGNOU REGIONAL CENTRE 457/A, ASHOK NAGAR RANCHI-834022 JHARKHAND 0651-2244688/2244699 0651-2244677 0651-2244400 rcranchi@ignou.ac.in	STATE OF JHARKHAND (DISTRICT: RANCHI, LOHARDAGA, GUMLA, SIMDEGA, LATEHAR, WEST SINGHBHUM, SARAIKELA, KHARASAWAN, EAST SINGBHUM, HAZARIBAGH, CHATRA, KODERMA, KHUNTI, RAMGARH, BOKARO, DHANBAD, PALAMU, GARHWA)	

	<u> </u>		
47.	SAHARSA RC CODE: 86	REGIONAL DIRECTOR IGNOU REGIONAL CENTRE NAYA BAZAR SAHARSA, 852201 BIHAR 06478-219014,219015 06478-219018 rcsaharsa@ignou.ac.in	STATE OF BIHAR COVERING (DIS- TRICTS: KHAGARIA, SAHARSA, SUPAUL, MADHEPURA, KATIHAR, ARARIA, KISHANGANJ & PURNIA)
48.	SHILLONG RC CODE: 18	REGIONAL DIRECTOR IGNOU REGIONAL CENTRE UMSHING MAWKYNROH, NEHU CAMPUS SHILLONG-793 022 MEGHALAYA 0364-2550088/2550102/2550015 0364-2551010 rcshillong@ignou.ac.in	STATE OF MEGHALAYA (DISTRICT: EAST GARO HILLS, EAST JAINTIA HILLS, EAST KHASI HILLS, NORTH GARO HILLS, RIBHOI, SOUTH GARO HILLS, SOUTH WEST GARO HILLS, SOUTH WEST KHASI HILLS, WEST GARO HILLS, WEST JAINTIA HILLS, WEST KHASI HILLS)
49.	SHIMLA RC CODE: 11	REGIONAL DIRECTOR IGNOU REGIONAL CENTRE CHAUHAN NIWAS BUILDING, KHALINI, SHIMLA 171 002 HIMACHAL PRADESH 0177-2624612/2624613 18001808055 (TOLLFREE) 0177-2620125,0177-2624611 rcshimla@ignou.ac.in	STATE OF HIMACHALPRADESH (DISTRICT: BILASPUR, CHAMBA, HAMIRPUR, KANGRA, KINNAUR, KULLU, LAHUL & SPITI, MANDI, SHIMLA, SIRMAUR, SOLAN, UNA)
50.	SILIGURI RC CODE: 45	REGIONAL DIRECTOR IGNOU REGIONAL CENTRE 17/12 J. C. BOSE ROAD SUBHAS PALLY SILIGURI, SILIGURI- 734 001 WEST BENGAL 0353-2526818/2526819 0353-2526829,0353-2526829 rcsiliguri@ignou.ac.in RCSILIGURI45@GMAIL.COM	STATE OF WEST BENGAL (DISTRICT: COOCHBEHAR, JALPAIGURI, DARJEELING UTTAR DINAJPUR, DAKSHIN DINAJPUR, ALIPURDUAR)
51.	SRINAGAR RC CODE: 30	REGIONAL DIRECTOR IGNOU REGIONAL CENTRE NEAR LAWRENCE VIDHYA BHAWAN KURSU RAJ BAGH SRINAGAR - 190 008 JAMMU & KASHMIR 0194-2311251,0194-2311258 0194-2421506,0194-2311259 rcsrinagar@ignou.ac.in	STATE OF JAMMU & KASHMIR (SRINAGAR REGION - DISTRICT: ANANTNAG, BANDIPORE, BARAMULLA, BUDGAM, GANDERBAL, KARGIL, KULGAM, KUPWARA, LEH, PULWAMA, SHOPIAN, SRINAGAR)
52.	TRIVANDRUM RC CODE: 40	REGIONAL DIRECTOR IGNOU REGIONAL CENTRE RAJADHANI COMPLEX OPP PRS HOSPITAL, KILLIPALAM, KARAMANA P.O. THIRUVANANTHAPURAM - 695 002 KERALA 0471-2344113/2344120 0471-2344115,0471-2344121 rctrivandrum@ignou.ac.in	STATE OF KERALA (DISTRICTS: PATHANAMTHITTA, KOLLAM, THIRUVANANTHAPURAM), STATE OF TAMILNADU (DISTRICTS: KANYAKUMARI, TIRUNELVELI, THOOTHUKUDI)
53.	VARANASI RC CODE: 48	REGIONAL DIRECTOR IGNOU REGIONAL CENTRE GANDHI BHAWAN B.H.U. CAMPUS VARANASI 221005 UTTAR PRADESH 0542-2368022/2368622 0522-2364893 0542-2369629 rcvaranasi@ignou.ac.in	STATE OF UTTAR PRADESH (DIS- TRICT: AMBEDKAR NAGAR, AZAMGARH, BALLIA, CHANDAULI, DEORIA, GHAZIPUR, GORAKHPUR, JAUNPUR, KUSHINAGAR, MAHARAJGANJ, MAU, MIRZAPUR, SANT KABIR NAGAR, SANT RAVIDAS NAGAR, SONEBHADRA, VARANASI, ALLAHABAD, PRATAPGARH, SULTANPUR)

54.	VATAKARA RC CODE: 83	REGIONAL DIRECTOR IGNOU REGIONAL CENTRE MADHAVI BUILDING, 2ND FLOOR NUT STREET (PO), VATAKARA KOZHIKODE 673104 KERALA 0496-2525281,0496-2516055 0496-2515413 rcvatakara@ignou.ac.in	STATE OF KERALA (DISTRICT: KANNUR, KASARAGOD, WAYANAD, KOZHIKODE, MALAPPURAM), [MAHE- PUDUCHERRY(UT)]
55.	VIJAYAWADA RC CODE: 33	REGIONAL DIRECTOR IGNOU REGIONAL CENTRE SKPVV HINDU HIGH SCHOOL PREMISES, KOTHAPET VIJAYAWADA 520001 ANDHRA PRADESH 0866-2565253/2565959 0866-2565253 0866-2565353 rcvijayawada@ignou.ac.in	STATE OF ANDHRA PRADESH (DIS- TRICT: KRISHNA, GUNTUR, PRAKASHAM, NELLORE, CHIITOOR, KADAPA, KURNOOL, ANANTAPUR)
56.	VISAKHAPATNAM RC CODE: 84	REGIONAL DIRECTOR IGNOU REGIONAL CENTRE 2ND FLOOR VUDA COMPLEX SECTOR-12, MVP COLONY USHODAYAJUNCTION VISAKHAPATNAM - 530017 ANDHRA PRADESH 0891-2511200 0891-2511300 rcvisakhapatnam@ignou.ac.in	STATE OF ANDHRAPRADESH COVERING (DISTRICTS: EAST GODAVARI, WEST GODAVARI, VISAKHAPATNAM, VIZIANAGARAM & SRIKAKULAM), [YANAM-PUDUCHERRY(UT)]

# **Sub-Regional Centres**

Sl. No.	SUB-RC	SRCAddress	OperationalArea
1	<b>TIRUPATI</b> Vijayawada	DR. B. PRASAD BABU ASSISTANT REGIONAL DDIRECTOR IGNOU SUB-REGIONAL CENTRE OPERATING FROMMENTOR RC	ANANTPUR, CHITOOR, KADAPA, KURNOOL
2	<b>KANDHAMAL</b> Bhu banes war	DR. P. K. JENA ASSISTANT REGIONAL DIRECTOR IGNOU SUB-REGIONAL CENTRE GOVT. COLLEGE CAMPUS PHULBANI ODISHA	KANDHAMAL, BOUDH, GAJAPATI, BOLANGIR, SONEPUR
3.	<b>PIIHORAGARH</b> Dehradun	DR. RAJEEV KUMAR ASSISTANT REGIONAL DIRECTOR IGNOU SUB REGIONAL CENTRE L.S.M. GOVT. P.G COLLEGE PITHOR AGARH UTTARAKHAND-262502 05964-264077	BAGESHWAR, CHAMPAWAT, ALMORA, NAINATL
4.	<b>DARJEELING</b> Silliguri	DR. PRAVEEN PRALAYANKAR ASSISTANT REGIONAL DIRECTOR IGNOU SUB REGIONAL CENTRE C/O RAMESH GUPTA, LASA VILLA, H. C. ROAD, DARJEELING, WEST BENGAL 08116903933	DARJEELING, KALIMPONG, KURSEONG, MIRIK SUB-DIVISION

Sl. No.	Recognized RC Name Area	Code	Address	Operational
01	IAEP - KOLKATA	51	REGIONAL DIRECTOR IGNOU ARMYRECOG REG CENTRE COL. EDUCATION, FORT WILLIAM HQ EASTERN COMMAND C/O 99 APO KOLKATA- 908 542 WEST BENGAL 033-22222668 (CIVIL) 2670(MILITARY) 033-22222668 rcarmy51@ignou.ac.in	EASTERN COMMAND AREA
02	IAEP - CHANDIMANDIR	52	REGIONAL DIRECTOR IGNOU ARMYRECOG REG CENTRE COL.EDUCATION(GS.EDU.BRANCH) HQ WESTERN COMMAND CHANDIMANDIR -134107 HARYANA 0172-2589355,(CIVIL) 2670 (MILITARY) 0712-2589355 iaeprc52 @rediffmail.com	WESTERN COMMAND AREA
03	IAEP - LUCKNOW	53	REGIONAL DIRECTOR IGNOU ARMYRECOG REG CENTRE IAEP HQ.CENTRAL COMMAND- GS (EDN) LUCKNOW - 226002 UTTAR PRADESH 0522-2482968(CIVIL); 2670(MIL) iaepcc53@yahoo.co.in	CENTRAL COMMAND AREA
04	IAEP - PUNE	54	REGIONAL DIRECTOR IGNOU ARMYRECOG REG CENTRE COL. EDUCATION H Q SOUTHERN COMMAND HRDC-1 BEG& CENTRE C/O 56 APO - 908 791 020-20265568 CIVIL); 3019(MILITAR 020-26102670 armypunerc54@yahoo.com	SOUTHERN COMMAND AREA
05	IAEP - UDHAMPUR	55	REGIONAL DIRECTOR IGNOU ARMYRECOG REG CENTRE COL. EDUCATION UTTAR KAMAN MUKHYALAYA 908545 C/O 56APO, HQ NORTHERN COMMAND UDHAMPUR JAMMU & KASHMIR 01992-242486,01992-242486 iaeparmy55 @rediffmail.com	NORTHERN COMMAND AREA


# IGNOU – Army Recognized Regional Centres

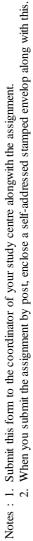
06	IAEP - JAIPUR	56	REGIONAL DIRECTOR IGNOU ARMY RECOG REG CENTRE EDUCATION BRANCH HQ SOUTHERN WESTERN COMMAND C/O 56APO 908546 JAIPUR, RAJASTHAN 0141-6640 (MILITARY) swciaep@gmail.com	SOUTH WESTERN COMMAND	
	IGN	NOU – Navy	<b>Recognized Regional Centres</b>		
01	INEP - KOCHI	74	REGIONAL DIRECTOR IGNOU NAVYRECOG REG CENTRE NAVAL BASE HQ SOUTHERN NAVAL COMMAND KOCHI-682 004 KERALA 0484-266210,2662515,0484-2666194 inepkochi_10@rediffmail.com	HQ SOUTHERN NAVAL COMMAND	
02	INEP - MUMBAI	72	REGIONAL DIRECTOR IGNOU NAVY RECOG REG CENTRE HQ. WESTERN NAVAL COMMAND SHAHID BHAGAT SINGH MARG MUMBAI-400 023 MAHARASHTRA 022-22752245,022-22665458 inepm@rediffmail.com	HQ WESTERN COMMAND	
03	INEP - NEW DELHI	71	REGIONAL DIRECTOR IGNOU NAVYRECOG REG CENTRE DIRECTOR ATE OF NAVAL EDUCATION INTEGRATED HQS.MINISTRY OF DEF WEST BLOCK.5,IIND FLR,WING-II RK PURAM,NEW DELHI - 110066 DELHI 011-26194686,011-26105067 inepdelhi@rediffmail.com	NAVAL HQS	
04	INEP- VISAKHAPATNAM	73	CAPTAIN AG SELVAM REGIONAL DIRECTOR IGNOU NAVYRECOG REG CENTRE HQ EASTERN NAVAL COMMAND VISAKHAPATNAM - 530 014 ANDHRA PRADESH 0891-2812669,0891-2515834 rc73@ignou.ac.in	HQ EASTERN NAVAL COMMAND	
	IGNOU – Assam Rifles Recognized Regional Centres				
01	IAREP - SHILLONG	81	REGIONAL DIRECTOR IGNOU ASSAM-RIFLES RECOG R.C. DIRECTOR ATE GENERAL ASSAM RIFLES (DGAR), LAITUMUKHRAH SHILLONG - 793 011 MEGHALAYA 0364-2705181,0364-2705184 iarrc_81@yahoo.com	COMMAND AREA	

## 12. SOME FORMS FOR YOUR USE


In this section we are enclosing the samples of some forms, which are useful to you. Whenever you have to correspond with the University, please get the photocopy of the relevant form, fill it carefully and send as per instructions therein. The detailed instructions for all these forms are provided in this programme guide in different sections. The following forms are enclosed.

- 1) Assignment Remittance-cum-Acknowledgement Card form
- 2) Change/Correction of Address/Study Centre
- 3) Intimation of Non-receipt of Study Material/Assignments
- 4) Requisition for Fresh Set of Assignments
- 5) Form for Provisional Certificate
- 6) Form for Duplicate Grade Card/Marksheet
- 7) Term-end Examination Form
- 8) Form for Re-evaluation of Answer Script
- 9) Form for Issue of Migration Certificate
- 10) Change Medium of Study/Optional Courses
- 11) Form of Application for Issue of Duplicate Copy of University Degree/Diploma/Certificate
- 12) Re-Addmision Form
- 13) Form for Improvement in Division/Class
- 14) Form for Early Declaration Result
- 15) Obtaining Photocopy of Answer Scripts
- 16) Issue of Official Transcript





Appendix - 1



The Regional Director

То

•••	•	•	•••	•	•••	•	•	•••	•	•	•••	••	•	•	• •	• •	•	•	•	•••	•••	•	•	•••	•	•••	•	•	•••	•	• •	•	•	• •	•	•	•	•	•••	•	•	•	
•••	•	•	•••	•	•••	•	•	•••	•	•	•••	•	•	•	• •	• •	•	•	•	•••	•••	•	•	•••	•	•••	•	•	•••	•	•••	•	•	•••	•	•	•	•	•••		•••		
••	•	•	•••		•••	•	•	•••	•	•	•••	•	•	•	•••		•	•	•	•••	•••	•	•	•••	•	•••	•	•	•••	•	• •	•	•	• •	•	•	•	•	•••	•	•	•	

#### Sub: Non-receipt of Study Material & Assignments

Enrolement No.										
Programme									Medium of Study	
I have not received	l the stu	ıdy M	ateria	als/A	ssig	nmer	nts ir	ı res	pect of the following :	

Sl. No.	Course Code	Blocks	Assignments

I have remitted all the dues towards the course fee and there is No change is my address given as follows :

Name and Address :	 Signatur	e :	
	 Date	:	

#### For Official Use

Date of despatch of study material/assignments to students .....

Please read the instructions overleaf before filling up this form
---



Appendix - 4

#### Indira Gandhi National Open University New Delhi

#### **REQUISITION FOR FRESH SET OF ASSIGNMENTS**

Programme of St													
Enrolment No.										Study Centre Code			
Vrite in BLOCK CAPITALLETTERS only													

Name : Shri/Smt. Kum. ....

Please indicate course, assignment code and course title for which you need the assignments in the following columns. The assignments of the course which you have already passed should not be mentioned.

Note you can download the assignment from IGNOU website www.ignou.ac.in. Here go to the student zone link. Under this link go to download in assignment link.

Sl. No.	Course Code	Assignments Code	Course Title	Medium
1.				
2.				
3.				
4.				
5.				

#### REASONS FOR REQUEST FOR FRESH SET OF ASSIGNMENTS

(Please Tick ( ) whichever is applicable)

- 1. Assignments not received at all earlier.
- 2. Assignments were received after the due dates prescribed for their submission.
- 3. Assignments submitted but could not secure minimum qualifying score.
- 4. Assignments responses submitted after due dates were rejected by the Study Centre.
- 5. Assignments responses submitted after due dates were rejected by the Study Centre.
- 6. Failed to secure over-all qualifying grade in course(s) mentioned above and wish to improve over-all qualifying grade only by attempting one assignments.

Name and Address	Signature
	Date
For Official Use Only :	

Date of Despatch of Assignments to student



## INDIRA GANDHI NATIONAL OPEN UNIVERSITY

#### **Student Evaluation Division** Maidan Garhi, New Delhi-110 068

#### APPLICATION FORM FOR THE ISSUE OF A PROVISIONAL CERTIFICATE

Enrolment No.						
Programme Title		 			•••••	
Regional Centre		 				
Name		 			•••••	
Father's Name		 •••••				
Month and year of examination in which have completed the	ich you	 				
Mailing Address		 				
		 •••••	•••••	•••••	•••••	
		 •••••			•••••	
		 			•••••	

(Please enclose a copy of your complete grade card)

Filled in Application Form should be sent to:

The Registrar (SED),
IGNOU,
Maidan Garhi,
New Delhi-110068

Date .....

Signature

Appendix - 6	5
--------------	---



Control No.....

### INDIRA GANDHI NATIONAL OPEN UNIVERSITY Maidan Garhi, New Delhi-110 068

APPLICATION FORM FOR OBTAINING DUPLICATE GRADE CARD/ MARKSHEET

Name		•••••	•••••	•••••	•••••			•••••	•••••
Enrolment No.									
Address									
	••••••		•••••		•••••				•••••
			•••••		•••••				
			·····	·····	······	1	1	 1	•••••
	Pin								

Programme	
Month and Year of the Exam	
Centre from where appeared at last examination	
Bank Draft / IPO No	. Dated
for Rs. 250/- in favour of IGNOU, New Delhi	

.....

Signature

Dated .....

**Note :** Fee for duplicate grade card Rs.250/-. The duplicate grade card/mark sheet will be sent by Registered post.

The filled in form with the requisite fee is to be sent to :

The Registrar (Student Evaluation Division) Indira Gandhi National Open University Maidan Garhi, New Delhi-110 068

Appendix - 7

	5	THE P	10 PEOPL	<b>U</b> E'S	DIF		I	ST MAI	UDI Dan	ENT I GA	EV	ION ALU I, NE UNE	atio W D	ON [	Divis HI-11	SIO 0 0	N )68			SIT	_	Seria No.		EXA		_		
																					— r			Co	ntro	l No	•	
1. Pleas	e submi in CAPI	t your e																										
012	234	67	8 9	A	3 C	ÞΕ	FC	βΗ	IJŀ	(L)	ΜN	O P	Q R	S 7	ΓU	V V	N X	Y Z	Z									
Progr	amme	Cod	•							Regi	onal	Cent	re C	ode			Stı Co		Cent	re								
Enrolr	ment N	o. [													m Ce ere yo				r in Ex	am)								
Name o	of the C	andid	ate:	Leave	one bo	xempt	y betwe	en Firs	stNam	e, Mido	lle Nam	ne and S	Surname	e)														
Addre	ss for (	Corre	spoi	nden	<b>ce</b> ([	Do no	t give	e Pos	st Box	No.	Leav	e box	blank	k bet	ween	eac	h ur	it of	addr	ess li	ke H	ouse	No.	, Stre	et Na	ame,	PO,	etc.
														Á												Τ		
City																	,		Dist	ict								_
State				1	1	1	1	1	1	1	1				1		1					PinC	Code	) 				
																		$\overline{7}$										
MOBI	LE NO.									Ъ																		
COURSE	ΞΟΡΤΙΟ	DN:										Y																
Course o Program																												
S.No.	(	Course	Coc	le									S.No.		,	Cou	rse (	Code						-				
1.													9.													7		

1.			9.		
2.			10.		
3.			11.		
4.			12.	[	
5.			13.		
6.			14.	[	
7.			15.		
8.			16.		
FEE DETAILS (Pleas	se write your Name & E	Enrolment No. at the back of t		•	
Total No. of		Total Amount	1.	Draft No	
Courses	× ₹ 150			mount	
Practical Courses	×₹150		2.	Draft No	
Late Fee			A	mount	

2010 1 00	
TOTAL	Date / / /
SIGNATURE OF THE STUDENT (within the Box only) @	Issuing Branch ————————————————————— Payable at (Regional Centre under which your exam centre falls)
ISSUING BANK	

Dates for Submission of Exam	Form			
FOR JUNE TEE	LATE FEE	FOR DEC TEE	LATE FEE	Submission of Exam Form
1 March to 30 April	NIL	1 Sept. to 31 Oct.	NIL	ONLY AT THE CONCERNED
1 May to 10 May	₹1000/-	1 Nov. to 10 Nov.	₹1000/-	REGIONAL CENTRE UNDER WHICH YOUR EXAMINATION CENTRE FALLS
<ul> <li>payable at the city of the</li> <li>The enrolment number, prograin case of non-compliance of will not be considered and not please for the per course is Examination fee per course is Examination form to be submitte Demand draft to be made in favor</li> <li>Please fill in the course(s) of issued in case the assignmed.</li> <li>Please fill in the course(s) of taking examination (For</li> <li>In case wrong/invalid course for taking examination (For</li> <li>In case wrong/invalid course fee paid will not be refunded.</li> <li>Examination form should be</li> <li>Please send the examination</li> <li>Term-end Examination result examination form.</li> <li>It is advised to enclose/forwithis form will result in rejection.</li> <li>Students of BA/B.Com./BC/A can take examination for a fill on the study Centre choosen centre be filled up allotted another Examination</li> <li>In case you fail to receive visit our website (www.ign)</li> <li>Change of Examination Cer</li> <li>I hereby declare that I have read assignments as applicable for the any of my statements is found regulations of the University.</li> </ul>	Inments as applicab s duly signed by the is valid and not time <b>recurse has bee</b> ubmitted through de <b>Regional Centre</b> of amme code, course <b>any of the above</b> <b>b Hall Ticket will</b> - ₹ 15 d at - Regi four of - IGNO INSTRUCTIO only for which the a ents for the course( code(s) as indicate example ECO-01/M e code is mentioned d. submitted only onco form by Registere It is also available and only the Examination VBTS Programme of maximum of 8 courss is the Examination VBTS Programme of maximum of 8 cours is the Examination vithout examination vithout examination form by Registere is the Examination form by Registere is the Examination of the examination vithout examination vithout examination vithout examination vithout examination for of the examination of a course is the Examination Intim <u>iou.ac.in</u> ) and down itre, once allotted, is d and understood the e course(s) filled in fi	le for the course(s) filled in a Coordinator/Incharge of your le-barred. an remitted and the releve mand draft please ensure where you are submitting code are correctly filled in the a conditions candidature be issued. 0/- (Examination fee once onal Centre under which your DU and payable at the city DU and payable at the city at the conduction form, the courter at a take examination form, the courter at take examination for courter at the examination for courter at a time. Centre. In case you wish the contre Code. However, if Examination for courter at a time. Centre. In case you wish the contre code. However, if Examination for courter at a time. Centre and the Hall Ticket one with a not permissible under any DECLARATION e instructions given above. I the examination form and my have no claim for taking ex- ation set the courter and the set the courter	ur Study Centre/PSC/F rant proof enclosed. that the demand draft your examination form. for appearing in the e paid will not be re- our examination cent where submitting the EXAMINATION FORM itted by you within the failing which the cours rse will not be included hation. proof of its mailing till www.ignou.ac.in). Pleas m. Any other fee (regis e) will be rejected. rses up to 48 credits a point to the cours on take examination at a mination Centre choser week before the comme port at the Examinat circumstances. also affirm that I have a registration for the cours amination. I undertake	ave been submitted. Pletc. is made in favour of IGNOU and orm. Term-end Examination funded/adjusted in any case) re falls exam form scheduled time. No Hall Ticket will be se(s) will not be included in Hall Ticket in the Hall Ticket and the examination you receive the Hall Ticket; se see the result status before filling stration/re-registration) forwarded with nd those of Management Programme a particular centre, the code of your by you is not activated, you will be nencement of examination you may ion Centre with your Identity Card. (Signature of the student)
Phone No. (R) Phone No. (O)			EmailId	
(with STD code)				
S		CATION BY CO-ORDINATO OGRAMME STUDY CENTRE COMMUNITY COLLEG	PARTNER INSTITUTI	ON/
It is to certify that the student has	s submitted all the a	ssignment(s) for the course	s) filled in the examina	ition form.
Centre Code Date				& Stamp of Co-ordinator/Incharge) Centre/PSC/PI/Community College

#### INDIRA GANDHI NATIONAL OPEN UNIVERSITY STUDENT EVALUATION DIVISION MAIDAN GARHI, NEW DELHI-110068

## APPLICATION FORM FOR RE-EVALUATION OF ANSWER SCRIPTS

(Rules & regulations are mentioned on the reverse side of this form. Please go through them carefully before filling up the form).

1.	Name :		
2.	Programme: E	nrolment No:	
3.	Address:		
			Pin
4.	Contact No: (Mobile No.)		Landline No:
5.	Month and Year of the Exam	nination:	
6.	Examination Centre Code:		
7.	Address of the Examinatio	n Centre:	
8.	Courses, in which Re-evaluation is sought:	<u>COURSE CODE</u>	MARKS/GRADE OBTAINED
9.	Rs. 1200/- for SAARC Cour	ntries Students and \$75 f	0/- per course for Indian Students & for Non-SAARC Countries Students, vour of 'IGNOU' payable at the City
	No. of Course(s):	. × Rs. 750/- or	= Total Amount:
	Demand Draft No		Date:
	Issuing Bank:		
	Date:		
			(Signature of the student)

#### **RULES & REGULATION FOR RE-EVALUATION OF ANSWER SCRIPTS**

- 1. The request for re-evaluation by the student must be made within one month of declaration of his/her result.
- 2. The date of declaration of result will be calculated from the date on which the result(s) are placed on the IGNOU website.
- 3. After re-evaluation, the better of the two scores of original marks/grade and marks/grade after re-evaluation will be considered.
- 4. The revised marks/grade after re-evaluation shall be communicated to the student on receipt of reevaluation result and result of re-evaluation will also made available on the IGNOU website at www.ignou.ac.in. The minimum time required for re-evaluation shall be 30 days from the date of receipt of application.
- 5. Re-evaluation is permissible in TEE only and not in the Project / Dissertation / Practicals / Lab courses, Workshops, Assignments & Seminar etc.
- 6. On the top of the envelope containing the prescribed application form, please mention 'APPLICATION FORM FOR RE-EVALUATION OF ANSWER SCRIPTS'
- 7. The application form duly filled-in may be sent to the following address except CPE\* & DPE\* programmers.
- 8. Application form must reach within the prescribed dates at the following address:-

Sl. No.	Address of Evaluation Centre	Jurisdiction of Evaluation Centre
1.	Deputy Registrar Regional Evaluation Centre IGNOU Regional Centre Building Kaloor, Cochin-682 017 Kerala	Kochi, Trivandrum, Vatakara, Chennai, Madurai, Hyderabad, Vijayawada, Visakhapatnam, Bangalore, Bijapur, Panaji, Port Blair.
2.	Deputy Registrar Regional Evaluation Centre Block-5, IGNOU, Maidan Garhi New Delhi-110068	Delhi-1, Delhi-2, Dlehi-3, all Schools, Divisions, Centres, Units & Institutes at Headquarters, International Division and answer scripts received from other Evaluation Centre/ Sources if and when any.
3.	Deputy Registrar Regional Evaluation Centre IGNOU Regional Centre Building Sunny Lodge, Nongthymmi, Nongshilliang Shillong-793014 Meghalaya	Shillong, Guwahati, Jorhat, Itanagar, Imphal, Agartala, Gangtok, Kohima, Aizwal.
4.	Deputy Registrar Regional Evaluation Centre IGNOU Regional Centre Building C/1, Institutional Area, Bhubaneshwar-751013 Orissa	Bhubaneshwar, Koraput, Kolkata, Siliguri, Raghunathganj, Patna, Bhagalpur, Darbhanga, Saharasa, Deoghar.
5.	Deputy Registrar Regional Evaluation Centre IGNOU Regional Centre Building Opp. Nirma University Sarkhej- Gandhi Nagar Highway Chharodi, Ahmedabad-382 481	Ahmedabad, Rajkot, Mumbai, Nagpur, Pune, Jodhpur, Jaipur
6.	Deputy Registrar Regional Evaluation Centre IGNOU Regional Centre Building 12, Arera Hills, Bhopal-462 011 Madhya Pradesh	Bhopal, Jabalpur, Raipur, Ranchi
7.	Deputy Registrar Regional Evaluation Centre IGNOU Regional Centre Building B-1/33, Sector-H, Aliganj, Lucknow-226 024	Lucknow, Varanasi, Aligarh, Noida, Karnal, Chandhigarh, Khanna, Dehradun, Jammu, Srinagar, Shimla.

\* For the revaluation of the answers script(s) of CPE and DPE programmes, the application form may be sent to the Regional Centre concerned.



#### INDIRA GANDHI NATIONAL OPEN UNIVERSITY

(To be submitted at the concerned Regional Centre)

#### **APPLICATION FORM FOR ISSUE OF MIGRATION CERTIFICATE**

(To be filled in by the Applicant – Before filling in the form, see instruction on reverse)

- 4. Particulars of last examination .....

Examination Passed (Programme)	Year of Passing	Enrolment No.	Marks Obtained	Grades Obtained

5. Name of the Regional Centre and Study Centre in which the Candidate is attached

••••••••••	• • • • • • • • • • • • • • • • • • • •	 •

6. Name of the University to which the Candidate wants to migrate

.....

Draft Details		
Amount Rs	D.D. No	Date
Bank Name	Place of	Issue

(To be filled in by the Admissions Division)

1.	The information furnished by Shri/Smt./Km.	
	is correct as per scholar register.	

2. He/She may be issued the Migration Certificate applied for \_\_\_\_\_

Date		Dealing Assistant		Section	Officer	
------	--	-------------------	--	---------	---------	--

I hereby declare that the information provided is correct to the best of my knowledge and I have paid all fee due to the University. In the event of any of the above information being found incorrect, the Certificate shall be liable to cancellation by the University.

Received the Migration Certificate No. \_\_\_\_\_ dated \_\_\_\_\_

Date: \_\_\_\_\_

Signature of the Applicant

## **INSTRUCTIONS**

- 1. A fee of Rs. 500/- should be remitted by way of a Demand Draft drawn in favour of IGNOU and payable at concerned Regional Centre/City.
- 2. At the time of submission of the application for issue of Migration Certificate the student should attach xerox copy of consolidated Statement of Marks of Provisional Certificate issued by this University (duly attested) for verification.
- 3. Duplicate Migration Certificate can be issued on payment of Rs. 500/- only in case it has been lost, destroyed or mutilated on submission of an Affidavit drawn up on a non-judicial stamp paper of the value of Rs. 10/- to be sworn before a Magistrate on the following format.

I,Son/daughter/wife of		
resident of	hereby	
solemnly declare that the Migration Certificate No.	datedissued	
to me by the	_ to enable me to join	
University has been lost and I	did not join any other University on the basis of the	

same nor have I submitted the same for joining any other University. In case the lost Migration Certificate is found, I shall deposit the same to the University".

To The Regional Director	Change of Medium: Rs. 200/- + Rs. 400/- for 4 credit and Rs. 800/- for 8 credit per course Change of Courses: Rs. 400/- for 4 credit per course Rs. 800/- for more than 4 credit per course. This is permitted within 30 days from receipt of first set		
	of course material		

Sub.:1. Change of Medium of Study2. Change of Courses of Study

Enrolment No.:

1. Change of Medium: From \_\_\_\_\_\_ to \_\_\_\_\_\_

2. Change of courses of study as per following details:

Title of the Course offered at the time of Registration	Medium	New Course to be offered	Medium

**Fee Details:** Demand draft is to be made in the name of IGNOU payable at the city of your Regional Centre.

Demand Draft No		I	Dated
Amount Rs.	Drawn on		
		Signature:	
		Name	
		Address:	
		_	
		_	
		Phone &	

Email\_\_\_\_\_



#### INDIRA GANDHI NATIONAL OPEN UNIVERSITY STUDENT EVALUATION DIVISION MAIDAN GARHI, NEW DELHI-110068

#### APPLICATION FORM FOR ISSUE OF A DUPLICATE COPY OF UNIVERSITY DEGREE/DIPLOMA/CERTIFICATE

Note: For Instructions, please see reverse. Received Rs. То Bank Draft No..... The Registrar **Student Evaluation Division Indira Gandhi National Open University** Dealing Assistant Maidan Garhi, New Delhi-110068 IGNOU Sir, I wish to have a duplicate copy of my Diploma / Degree / Certificate for the Programme ..... ..... Examination for the following reasons: ..... The prescribed fee of Rs. 750/- or ..... is submitted herewith. The required particulars are given below: 1. Name of Candidate (in Block Letters in English): ..... (in Hindi) : ..... 2. Father's Name (in Block Letters): ..... 3. Programme: Enrolment Number : 4. Contact No. : (Mobile No.) : ..... Landline No. 5. Examination Passed in Term End Examination - (June/December & Year) ..... Grade/Division ..... 6. Result: ..... 7. Name of the Study Centre • 8. Name of the Regional Centre • & other particulars ..... Full Permanent Address of student : ..... 9. I solemnly declare that the particulars given above are correct to the best of my knowledge. Yours faithfully, Signature of the Student Postal Address .....

I certify that the above entries made by the applicant are correct.

Signature of Regional Director With Stamp

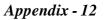
**Note:** To be filled in duplicate, original copy will be forwarded by Regional Director to Registrar (SED) and duplicate copy to be retained by the Regional Director for reference.

## INSTRUCTIONS TO CANDIDATES FOR ISSUE OF DUPLICATE COPY OF UNIVERSITY DEGREE/DIPLOMA/CERTIFICATE

- 1. The form should be filled in duplicate legibly and signed by the candidate
- 2. The form should be submitted through the Regional Director of the concerned Regional Centre through which the candidate appeared at the said examination, and duplicate copy will be sent through the Regional Director concerned.
- 3. A duplicate copy of the Diploma, Degree or Certificate will be issued on submission of an affidavit signed by a First Class Magistrate together with an attested copy of the F.I.R. lodged with the nearest Police Station to this effect by the candidate on the grounds that either the original Diploma, Degree or Certificate has been irrecoverably lost destroyed or defaced and on payment of the fee prescribed.
- 4. In very special cases subsequent copies of the Diploma, Degree or Certificate may be issued for not more than four times, on submission of an affidavit signed and certified by a First Class Magistrate to the effect that the Diploma, Degree or Certificate issued previously by the University has been lost or destroyed, and on payment of the fee as prescribed for the issue of duplicate copy.

#### FORM FOR AFFIDAVIT TO BE EXECUTED ON A NON-JUDICIAL STAMP PAPER OF THE VALUE OF RS. 10/- BEFORE A FIRST CLASS MAGISTRATE

I		
		do hereby
solemnly declare that the original Degre Student Evaluation Division, Indira G having passed the Enrolment No	e Certificate dated andhi National Open Uni examination in	issued to me by the Director. versity, Maidan Garhi-110068 on my under University
I have filed an F.I.R. with copy of the same duly attested by a Ga		
I also undertake that if my Original Dip use by the person who may lay hands o use.	-	- ·
		Deponent
		Signature Address
Verification		
Verified this affidavit are true to the best of my know	-	year that the contents of my
		Deponent
SWORN BE	FORE ME	
Signature _		
Designation _		
Office Seal		





### STUDENT REGISTRATION DIVISION

Indira Gandhi National Open University

Maidan Garhi, New Delhi-110 068

## **RE-ADMISSION FORM**

1. Name & Address of the student

2. Programme Code :

:

- 3. Enrolment No.
- 4. Regional Centre Code :
- 5. Study Centre Code :
- 6. Details of course(s) not completed for which re-admission is sought.

Sl. No.	Course Code	Title of the Course	Credits	Course Fee (Rs.)
I	I		Total Rs.	

7. Details of re-registration for the missed year(s)/semester(s), if any:

Year(s)/	Course Code(s) of the missed	Re-registration fee
semester(s)	year(s)/semester(s)	Rs.

Total Fee (col.no.6+7) Rs.\_\_\_\_\_ enclosed vide Demand Draft No. \_\_\_\_\_\_
 Date \_\_\_\_\_\_ of \_\_\_\_\_\_ (Name of Bank)

(DD should be drawn in favour of "IGNOU" payable at New Delhi

Dated : \_\_\_\_\_

Signature of the Student

Mail this **Re-admission Form** along with DD to Registrar, Student Registration Division, IGNOU, Maidan Garhi, New Delhi-110068 on or before the last date mentioned above.

Note: Please retain a copy of this form for any further references.

#### **RULES & GUIDELINES FOR RE-ADMISSION**

- 1. Re-admission is permissible in the following cases:
  - (a) Students who failed to complete the requirements in full or in part within the maximum span period prescribed.
  - (b) Students who failed to complete the requirement of attendance in practicals as prescribed in Programme Curriculum within the maximum span period prescribed.
- 2. Students who do not registrar for all years/semesters of a Programme and fail to pay the prescribed full Programme fee during the maximum duration of the Programme are also eligible for Re-admission, provided they pay full fee for the missed year(s)/ semester(s) as per rate applicable for the session for which they seek re-admission, in addition to the *pro-rata course fee for re-admission* as per rate given in Table-A for each of the course(s) they failed to successfully complete within the maximum period prescribed.
- 3. Course fee paid for re-admission would be valid for a period of **six months/one year/two consecutive academic years or four consecutive semesters** only, as given below:
  - a) Six months for all Certificate Programmes of six months duration
  - b) One year for all Diploma/PG Dip. Programmes of one year duration (including BLIS, MLIS, MADE, ADIT etc.)
  - c) Two Years for all undergraduate and post-graduate programmes whose minimum duration is of 2 years and above.
- 4. The additional period indicated at point no. 3 above will commence from the date of completion of the maximum duration of the Programme for which the registration was done initially.
- 5. Students shall not be on rolls of the university beyond the additional period indicated at point no.3 above.
- 6. The credit earned by the student towards his/her courses and assignments successfully completed shall be retained for the revalidated period, provided the syllabus and methodology now in vogue are similar to the course(s) successfully completed earlier.
- 7. No study material will be supplied on re-admission. If the earlier study material is replaced, the student will be required to buy changed course material.
- 8. The students will be allowed to take re-admission in the old course(s) as long as the examination in the old course(s) is conducted by the University.
- 9. For the Programmes containing practical component, the norms of fee payable will be as decided by the respective Schools.
- 10. Students are required to pay the *pro-rata Re-admission fee* as per details given in Table-A, in lump sum, for all the courses they failed to successfully complete earlier. **Fee once paid will not be refunded under any circumstances.** Students of *BCA-MCA Integrated Programme* should pay the *pro-rata re-admission fee*, in lump sum, for all those courses of BCA as well as MCA that have not been successfully completed during the maximum duration of 8 years.
- 11. *Pro-rata fee* for Re-admission would be changed as and when the University revises the Programme fee for various Programmes.
- 12. Other conditions as prescribed by the University relating to the admission and re-admission shall remain the same.
- 13. The Demand Draft for Re-admission fee together with the re-registration fee of the missed year(s)/semester(s), if any, should be drawn in favour of IGNOU payable at New Delhi. Please write your Enrol. No., Name and Programme code and also the words '*Re-admission*' on the reverse of the DD.

\*\*\*

- P.S
- 1. As per policy decision taken by the Academic Council at its 49 the meeting held on 17.5.2007, BCA students registered in the pre-revised syllabus in Jan. 1996, Jan. 1997 & Jan. 1998 batches are allowed to complete all the requirements for the award of BCA Degree by Dec. 2010 Term-end examination.
- Similarly, students of MCA pre-revised syllabus and B.Sc. (Nursing) old syllabus are also allowed to complete all the requirements for the award of the respective Degree by Dec. 2010 Term-end examination. However, MLIS old syllabus students would be allowed to complete all the requirements for the award of Degree by Dec. 2009 TEE.

#### INDIRA GANDHI NATIONAL OPEN UNIVERSITY STUDENT EVALUATION DIVISION MAIDAN GARHI, NEW DELHI-110068

#### APPLICATION FORM FOR IMPROVEMENT IN DIVISION/CLASS

(Rules & regulations are mentioned on the reverse side of this form. Please go through them carefully before filling up the form).

Prescribed dates for submission of form: 1<sup>st</sup> to 30<sup>th</sup> April for June Term-end Exam.

#### 1<sup>st</sup> to 31<sup>st</sup> October for December Term-end Exam.

1.	Name:				
2.	Programme:	Enrolment No:			
3.	Address:				
		Pin			
4.	Contact No: (Mobile N	o.)	Landline No:		
5.	Term-end examination, in	which programme completed J	une and December		
6.	Total marks/Overall point g		Percentage obtained		
		by of the statement of marks/gra			
7.	Courses(s), in which	COURSE CODE	COURSE CODE		
	improvement is sought:	1	4		
		2	5		
		3			
8.	Fee details:				
	(The fee for Improvement in Division/Class is Rs. 750/- per course for Indian Students & Rs. 2000/- for SAARC Countries Students and \$60 for Non-SAARC Countries Students, which is to be paid through demand draft drawn in favour of "IGNOU" payable at New Delhi)				
	No. of Course(s):	× Rs. 750/- or	= Total Amount:		
	Demand Draft No.: Date: Issuing Bank:				
9.	Term-end examination, in which you wish to appear : June/December, 20				
10.	Examination centre details	, where you wish to appear in ter	rm-end examination:-		
	Exam. SCentre Code	City/	/Town		
		<u>UNDERTAKIN</u>	<u>IG</u>		
	ereby undertake that I sh improvement in Division		ulations prescribed by the University		
Dat	e:		Signature		
Plac	ce:		Name:		

#### RULES & REGULATION FOR IMPROVEMENT IN DIVISION/CLASS

- 1. The improvement of marks/grades is applicable only for the Bachelor's/Master's Degree Programmes, who have completed the programme. The eligibility is as under:
  - a) The students of Bachelor's/Master's Degree Programmes who fall short of 2% marks to secure 2<sup>nd</sup> and 1<sup>st</sup> division.
  - b) The students of Master's Degree Programmes only, who fall short of 2% marks to secure overall 55% marks.
- 2. Only one opportunity will be given to improve the marks/grade.
- 3. The improvement is permissible only in theory papers. No improvement is permissible in Practicals/Lab courses, Projects, Workshops and Assignments etc.
- 4. Under the Provision of improvement, a maximum of 25% of the maximum credits required for successful completion of a programme shall be permitted.
- 5. Students wishing to improve the marks will have to apply within six months from the date of issue of final statement of marks/grade card to them, subject to the condition that their registration for the programme/ course being applied for improvement, is valid till the next term-end examination in which they wish to appear for improvement.
- 6. No student will be permitted to improve if maximum duration to complete the programme, including the readmission period, has expired.
- 7. After appearing in the examination for improvement, better of the two examinations, i.e. marks/grade already awarded and the marks/grade secured in the improvement examination will be considered.
- 8. In case of improvement, the month and year of completion of the programme will be changed to the Term-end examination, in which students appeared for improvement.
- 9. Students will be permitted for improvement of marks/grades provided the examination for the particular course, in which they wish to improve, is being conducted by the University at that time.
- 10. On the top of the envelope containing the prescribed application form, **Please mention "APPLICATION FORM FOR IMPROVEMENT IN DIVISION/CLASS.**
- 11. Application form must reach within the prescribed dates at the following address:-

The Registrar, Student Evaluation Division, Indira Gandhi National Open University, Maidan Garhi, New Delhi-110068

#### INDIRA GANDHI NATIONAL OPEN UNIVERSITY STUDENT EVALUATION DIVISION MAIDAN GARHI, NEW DELHI-110068

#### APPLICATION FORM FOR EARLY DECLARATION OF RESULT OF TERM-END EXAMINATION

(Rules & regulations are mentioned on the reverse side of this form. Please go through them carefully before filling up the form).

1.	Name :					•••••	•••••	•••••	•••••	•••••	•••••
2.	Programme:		Enrolment No	:							
3.	Address:										
				•••••						·····	······
					Pin						
4.	Contact No. (1	Mobile No.)	:		La	ndline	No.				
5.	Reason for ea	rly declaration	on of result:				•••••		•••••	•••••	
	(Enclose a cop	by of the docu	mentary evidence	e specifyi	ng the rea	son fo	r earl	y dec	 larati	 on)	
6.	Courses(s) det	ail for early e	valuation:-								
	S. No.	Course	e Code	D	ate of Ex	amina	ation				
	1. —			_		<u>.</u>		. <u></u>			
	2			_		<u>.</u>		. <u></u>			
	3										
	4			_		<u>.</u>		. <u></u>			
7.	Exam. Centre	details, from	where you have	to appear	at Term-e	nd Ex	amin	ation	-		
	Exam. Centre	Code:									
	Address of Ex	am. Centre:									
8.	Rs. 1200/- for	r SAARC Co	ation of result is ountries Students th demand draft of	and \$50	) for Non	-SAA	RC C	Count	ries S	Studer	nts,
	No. of Course	(s):	× Rs. or .		= Tota	al Am	ount:		•••••	•••••	
	Demand Draft	t No.:			Dat	e:					
	Issuing Bank:										

Date:....

(Signature of the student)

#### **RULES & REGULATIONS FOR EARLY DECLARATION OF RESULTS**

- 1. Request for early declaration of results will be entertained for final semester/year or maximum of 4 backlog courses only, subject to the following conditions:
  - i) The student has been selected for higher study/employment and statement of marks/grade card is required to be produced to the institute by a particular date, which is before the prescribed dates of declaration of the University's results.
  - ii) The student has completed all the other prescribed components except the term-end examination of the courses, for which early evaluation has been sought.
- 2. Application for early declaration, for the reasons such as to apply for recruitment/higher study/post and promotion purpose etc. will not be entertained.
- 3. Application without enclosing documentary evidence specifying the reason for early declaration will not be entertained.
- 4. Application form must reach at the following address before the date of the examination for the course (s) for which early evaluation is sought:-

Sl. No.	Address of Evaluation Centre	Jurisdiction of Evaluation Centre
1.	Deputy Registrar Regional Evaluation Centre IGNOU Regional Centre Building Kaloor, Cochin-682 017 Kerala	Kochi, Trivandrum, Vatakara, Chennai, Madurai, Hyderabad, Vijayawada, Visakhapatnam, Bangalore, Bijapur, Panaji, Port Blair.
2.	Deputy Registrar Regional Evaluation Centre Block-5, IGNOU, Maidan Garhi New Delhi-110068	Delhi-1, Delhi-2, Dlehi-3, all Schools, Divisions, Centres, Units & Institutes at Headquarters, International Division and answer scripts received from other Evaluation Centre/ Sources if and when any.
3.	Deputy Registrar Regional Evaluation Centre IGNOU Regional Centre Building Sunny Lodge, Nongthymmi, Nongshilliang Shillong-793014 Meghalaya	Shillong, Guwahati, Jorhat, Itanagar, Imphal, Agartala, Gangtok, Kohima, Aizwal.
4.	Deputy Registrar Regional Evaluation Centre IGNOU Regional Centre Building C/1, Institutional Area, Bhubaneshwar-751013 Orissa	Bhubaneshwar, Koraput, Kolkata, Siliguri, Raghunathganj, Patna, Bhagalpur, Darbhanga, Saharasa, Deoghar.
5.	Deputy Registrar Regional Evaluation Centre IGNOU Regional Centre Building Opp. Nirma University Sarkhej- Gandhi Nagar Highway Chharodi, Ahmedabad-382 481	Ahmedabad, Rajkot, Mumbai, Nagpur, Pune, Jodhpur, Jaipur
6.	Deputy Registrar Regional Evaluation Centre IGNOU Regional Centre Building 12, Arera Hills, Bhopal-462 011 Madhya Pradesh	Bhopal, Jabalpur, Raipur, Ranchi
7.	Deputy Registrar Regional Evaluation Centre IGNOU Regional Centre Building B-1/33, Sector-H, Aliganj, Lucknow-226 024	Lucknow, Varanasi, Aligarh, Noida, Karnal, Chandhigarh, Khanna, Dehradun, Jammu, Srinagar, Shimla.



#### APPLICATION FORM FOR OBTAINING PHOTOCOPY OF THE ANSWER SCRIPT

(Rules & regulations are mentioned on the reverse side of this form.	Please go through them carefully before filling
up the form).	

Pre	escribed dates for submission of form:- 1 <sup>st</sup> March to 15 <sup>th</sup> April for June Term-end Exam.
	1 <sup>st</sup> September to 15 <sup>th</sup> October for December Term- end Exam.
1.	Name
2.	Programme: Enrolment No:
3.	Address:
	Pin Code
4.	Detail of the course(s), for which photocopy of the answer script(s) is/are required:
	a) Term-end examination: June/December
	b) Exam Centre Code:
	c) Exam Centre Address:
	d) Course(s):
5.	Fee details:
	(The fee for this purpose is Rs. 100/- per course, which is to be paid through demand draft drawn in favour of IGNOU & payable at the City of Evaluation Centre)
	No. of Course(s): X Rs. $100/-$ = Total Amount:
	Demand Draft No.: Date:
	Issuing Bank:
6.	Self attested photocopy of the Identity Card : Attached/Not attached issued by the University

#### UNDERTAKING

I hereby undertake that the answer script(s), for which photocopy(ies), applied for, belongs to me. For this purpose, I am enclosing self attested photocopy of my Identity Card issued by the University. In case, my statement is found false, the University may take action against me as deemed fit.

Date:	Signature
Place:	Name:

P.T.O.

#### **RULES & REGULATIONS FOR OBTAINING PHOTOCOPY OF THE ANSWER SCRIPT**

- 1. Request for obtaining photocopy of the answer scripts will be entertained for final semester/year or maximum of 4 backlog courses only, subject to the following conditions:
  - i) The student has been selected for higher study/employment and statement of marks/grade card is required to be produced to the institute by a particular date, which is before the prescribed dates of declaration of the University's results.
  - ii) The student has completed all the other prescribed components except the term-end examination of the courses, for which early evaluation has been sought.
- 2. Application for early declaration, for the reasons such as to apply for recruitment/higher study/post and promotion purpose etc. will not be entertained.
- 3. Application without enclosing documentary evidence specifying the reason for early declaration will not be entertained.
- 4. Application form must reach at the following address before the date of the examination for the course (s) for which early evaluation is sought:-

Sl. No.	Address of Evaluation Centre	Jurisdiction of Evaluation Centre
1.	Deputy Registrar Regional Evaluation Centre IGNOU Regional Centre Building Kaloor, Cochin-682 017 Kerala	Kochi, Trivandrum, Vatakara, Chennai, Madurai, Hyderabad, Vijayawada, Visakhapatnam, Bangalore, Bijapur, Panaji, Port Blair.
2.	Deputy Registrar Regional Evaluation Centre Block-5, IGNOU, Maidan Garhi New Delhi-110068	Delhi-1, Delhi-2, Dlehi-3, all Schools, Divisions, Centres, Units & Institutes at Headquarters, International Division and answer scripts received from other Evaluation Centre/ Sources if and when any.
3.	Deputy Registrar Regional Evaluation Centre IGNOU Regional Centre Building Sunny Lodge, Nongthymmi, Nongshilliang Shillong-793014 Meghalaya	Shillong, Guwahati, Jorhat, Itanagar, Imphal, Agartala, Gangtok, Kohima, Aizwal.
4.	Deputy Registrar Regional Evaluation Centre IGNOU Regional Centre Building C/1, Institutional Area, Bhubaneshwar-751013 Orissa	Bhubaneshwar, Koraput, Kolkata, Siliguri, Raghunathganj, Patna, Bhagalpur, Darbhanga, Saharasa, Deoghar.
5.	Deputy Registrar Regional Evaluation Centre IGNOU Regional Centre Building Opp. Nirma University Sarkhej- Gandhi Nagar Highway Chharodi, Ahmedabad-382 481	Ahmedabad, Rajkot, Mumbai, Nagpur, Pune, Jodhpur, Jaipur
6.	Deputy Registrar Regional Evaluation Centre IGNOU Regional Centre Building 12, Arera Hills, Bhopal-462 011 Madhya Pradesh	Bhopal, Jabalpur, Raipur, Ranchi
7.	Deputy Registrar Regional Evaluation Centre IGNOU Regional Centre Building B-1/33, Sector-H, Aliganj, Lucknow-226 024	Lucknow, Varanasi, Aligarh, Noida, Karnal, Chandhigarh, Khanna, Dehradun, Jammu, Srinagar, Shimla.

## 13. PREVIOUS YEARS QUESTIONS PAPERS

#### (Sample Question Papers)

# DIPLOMA IN EARLY CHILDHOOD CARE AND EDUCATION

## **Term-End Examination**

#### **DECE-1 : ORGANIZING CHILD CARE SERVICES**

Time : 3 hours

Maximum Marks : 100

**DECE-1** 

Note: Question no. 1 is Compulsory. Answer any other Four question.

1. The following is a schedule of activities prepared by an educator for her group of  $3\frac{1}{2}-4$  year olds for three days. Children come to the centre at 9.00 AM and leave at 12.30 PM.

Time	Monday	Tuesday	Wednesday
9.00 AM to 9.30 AM	Children arrive; • greet them rhymes; talking to children ab day	; talk to each child; out what has been plan	organize assembly:
9.30 AM to -10.00 AM	Outdoor free play	Outdoor Free play	Outdoor Free play
10.00 AM to 11.00 AM	Structured activities related to the project of the week, 'Plants'	Structured activities related to the project of the week, 'Plants'	Structured activities related to the project of the week, 'Plant'
11.00 AM to 11.30 AM		Snacks	
11.30 AM to 12.00 Noon	Story telling .	Painting activity	Clay work
12.00 Noon to 12.30 PM	Indoor free play	Indoor free play	
13.30 PM		Departure	· · · · · · · · · · · · · · · · · · ·

- (a) Analyze the above schedule in terms of the principles of curriculum planning and state whether or not it is appropriate.
- (b) In what area/areas do the following activities which have been mentioned in the schedule mainly foster development : 6
  - (i) Outdoor free play
  - (ii) Structured activities on the theme 'Plants'
  - (iii) Story telling
  - (iv) Painting
  - (v) Clay work
  - (vi) Indoor free play

(c) Describe three different activities that the educator can carry out on the theme 'Plants'. State the materials required for the activity, if any. 3×4

.

4.

5.

б.

7:

- (d) Prepare an alternative schedule of activities for three days, using the same format as the schedule above. As for as possible do not repeat the activities mentioned in the schedule above. 12
- 3. (a) Briefly describe each of the four parenting styles you have read about. You have also read each parenting style fosters certain specific personality characteristics associated with each style. You can answer in the following format: 12

-	Parenting style	Description	Personality character fostered in children	ristics
þ)	List (do not describe in child's social and emot		ways through which you can fo ne preschool setting.	oster the
a)	Describe any two chara by Pieget. Give examp		hooler's thought process as dis wer.	cussed
b)	Describe, giving examp cognitive development	oles, four ways/activities of the child during the	s through which the caregiver c first two years.	an stimulate the
Wri	te on any three of the fol	lowing in 250-350 wo	rds:	5+5+
(a)	Organizing indoor space	e in the centre		
b)	Development of the att	achment bond betwee	n the mother and child	· ·
(c)	Involving the family an	d the community in the	activities of the preschool centr	re internet
(d)	Methods of evaluating	children's progress		
a)	What is the value of inc for young children?	luding (i) art activities (	(ii) music related activities in the	curriculum 3+
b)	List four activities that You do not have to des	you can carry out with cribe the activities in d	children after narrating a story etail.	to them.
c)	Explain what is meant l	эу	· ·	
、	(i) 'letting children di	scover for themselves'	· · · · ·	
-	(ii) 'child-centered ar	proach to teaching'		$2\frac{1}{2}+2$
	You have taken a group	of three year old child opment? Clearly indica	ren for a trip to the market-place ate different areas in which their	e. How will this vi development will
a)	fostered. Give reasons	for your answer.		

(ii) buying toys & play materials for children.

۰.

## DIPLOMA IN EARLY CHILDHOOD CARE AND EDUCATION Term-End Examination

۰.

### DECE-2: CHILD HEALTH AND NUTRITION

<b>Time</b> : 3	hours	Maximum Marks : 100		
Note :	Question no. 1	tion.		
1. (a)	Explain each of t	he following in about 2	200 words :	8+4=32
•	(i) Functions of	f carbohydrates in the	diet	
	(ii) The import	nce of breast feeding		
. *	(iii) Any one nut	rition programm <del>e</del> oper	rative in the country	
	(iv) The consequ	iences of Vitamin C de	ficiency in the diet	
	(v) Warning sig	ns during pregnancy		
	(vi) Use of mid u	pper arm circumferenc	e for detecting malnutriti	on .
	(vii) Symptoms.c	fear infection and its p	revention	• •
•	(viii) The meaning	g and need for balanced	ddiet	
(b)	Fill in the blanks :			
- 、	(i) One gram of	carbohydrates provid	leskcal	<b>`</b>
	(ii) The deficien	cy ofis c	alled rickets.	,
-	(iii) Anewborn y	eighing less than 2.5 I	kg is called	baby.
	(iv)	salt should be taken to	o prevent goiters.	• • • • • • • • • • • • • • • • • • •
(c)	Match Column A	vith Column B :		
	Column A	Column B		
í. ' <b>(</b>	(i) ORT	(a) Vitamin C	· ·	
(	ii) Lathyrism	(b) Digestion	,	· · ·
· (	iii) Proteins	(c) Kesari dal		
(	iv) Scurvy	(d) Fever		
	• •	(e) Diarrhoea	· .	,
	. · · ·	(f) Growth		
• _		(g) Vitamin D		· · ·

2.	<b>(a)</b>	Explain the concept of food groups and their relevance in meal planning.	5
	(b)	List the nutrients whose requirement increases during lactation and explain why does the requirement for these increase.	5
	(c)	Prepare a balanced dinner menu for a lactating woman. Indicate the amounts of the various f items you will give to the lady in terms of household measures i.e., glass or bowl (katori). No the nutrients provided by each of these food items.	
3.	(a)	List any two common parasitic infestations occurring during childhood and state how these can be prevented.	5
	<b>(b)</b>	Describe the first aid that you will give in case of (i) fracture & (ii) burns. $2\frac{1}{2}+2$	$2\frac{1}{2}$
	(c)	Describe the symptoms of skin infections and explain how these can be prevented.	5
4.	`(a)	Explain the concept of 'basic mix' and 'multi mix' giving examples.	3+3
-	(b) <sup>-</sup>	What is the importance of supplementary foods during infancy? When should they be introduced?	2+1
	(c)	What are the factors that should be kept in mind when introducing supplementary foods to the infant?	6
5.	(a)	Name any four nutrition or health programmes operating in the country and describe any on them in detail. 2+5	e of
	(b)	List the four methods of assessing nutritional status and describe any one of these methods in detail.	2+6
6.	(a)	What are the nutrients which are of importance during toddlerhood (13 - 36 months age)?	3
	<b>(b)</b>	List tow food sources for each of the above-mentioned nutrients.	
•	(c)	Suggest a balanced breakfast menu for a three year old child. Indicate the amounts of food its that you will give to the child in terms of household measures — i.e., glass or bowl (katori), Na the nutrients provided by each of the items.	
7.	(a)	"The daily meal pattern is different in different age groups." Explain the above statement and elaborate giving at least two examples.	5
٤	(b)	Explain what is meant by 'holistic approach' to children's health.	5
	(c)	In what ways can the worker at the preschool centre promote the holistic health of children.	5

· .

## DIPLOMA IN EARLY CHILDHOOD CARE AND EDUCATION Term-End Examination

	DECE-3 : SERVICES AND PROGRAMMES FOR CHILDREN				
Tim	Time : 3 hours Maximu				
Not	te :	Answer all five questions. All questions have internal choices.			
1.	Wi	rite on any <i>four</i> topics in about 350-400 words each: $4 \times 10^{-10}$			
L	(8)	Basic ideas in the educational philosophy of any one of the educationists about whom you have read and the relevance of his/her ideas for preschool education today.			
	(b)	Emotions experienced by parents of disabled children.			
	(c)	Types and causes of physical disabilities.			
	(d)	Role of the child care worker with respect to a child with disability.			
	(e)	Barriers in communication.			
	(f)	Budget for a child care centre.			
2.	(a)	What do you understand by the term 'special children'? Explain what areas of functioning may be affected in the case of a special child.			
	<b>(</b> b)	What is 'special education'? Describe the features/principles of special education, giving examples. 3+7			
		ÖR			
•	<b>(a)</b> .	Explain the concept of 'integrated education' and comment onits success in India. 3+3			
. '	(b)	Explain the concept of 'community based rehabilitation'. What is the rationale behind this approach and what has been done in our country with respect to this? $3+3+3$			
3.	<b>(a)</b>	What is 'mental retardation' and what effect does this condition have on the various areas of the child's development? 7			
•	<b>(b)</b>	What advice will you give to a parent regarding the management of aggressive behaviour of her child? List in point form.			
		OR			
. 1	(a)	What is 'visual impairment' and what effect does this condition have on the child's development? 7			
(	<b>(</b> b)	List eight salient aspects that need to be kept in mind for providing early stimulation and education to a child with hearing loss. You do not have to give a detailed description.			

	eschool centre/anganwadi.	
(a)	State the specific message that you will formulate to communicate this theme. List the you kept in mind while formulating the message.	factors the
(6)	Who will be your receivers/audience to whom you will communicate this message? Gi for your choice.	ive reason
(c)	What strategy of communication will you use pass on this message? Give reasons for yo	
(đ)	After having identified your strategy, what method of communication will you use? Giffor your choice of method,	S Ve reasons
	OR	
(a)	Describe 'role play' as a method of communication.	5
(b)	Formulate any two messages that you will communicate through this method and explain choose this method for these messages.	
(c)	Explain the 'child-to-child' strategy of communication and the principles behind it.	5
Brief	ly describe any three skills associated with management and explain how these can be a ld care centre.	
	OR	

## IGNOU POLICY REGARDING SEXUAL HARASSMENT AT THE WORKPLACE

In compliance with the guidelines of the Supreme Court, IGNOU has adopted a policy that aims to prevent/ prohibit/ punish sexual harassment of women at the workplace. Academic/non-academic staff and students of this University come under its purview.

Information on this policy, rules and procedures can be accessed on the IGNOU website (www.ignou.ac.in). Incidents of sexual harassment may be reported to the Regional Director of the Regional Centre you are attached to or to any of the persons below:

Apex Committee Against Sexual Harassment (ACASH)					
Prof. Jaswant Sokhi, Chairperson, SOS	011-29572850	jsokhi@ignou.ac.in			
Dr. Zeba Khan, Dy. Director, EMPC	011-29573294	zkhan@ignou.ac.in			
Ms Ghazala Parveen, Prod. Asstt., EMPC	011-29573286	ghazala.syed.mail@gmail.com			
Ms. Rachna Johri, External Member		rachnajohri@gmail.com			
IGNOU Committee against Sexual Harassmen	t (ICASH)				
Prof. Gayatri Kansal, Chairperson, SOET	011-29572321	gayatrik@ignou.ac.in			
Dr. Smita Patil, Asstt. Prof., SOGDS	011-29571618	samitampatil@ignou.ac.in			
Ms Mridula Rashmi Kindo, Asstt. Prof., SOH	011-29572772	mridulak@ignou.ac.in			
Dr. Monika Mishra, Asstt. Prof., SOSS	011-29572781	monikamishra@ignou.ac.in			
Ms. Renu Katyal, AR, SOA	011-29572977	renu@ignou.ac.in			
Ms. Rajni A. Jeet AR, RSD	011-29572416	rajniajeet@ignou.ac.in			
Ms. Sunita Chhabra, Makeup Artist, EMPC	011-29573248	c.sunita@gmail.com			
Mr. Upender Babu, Sr. Asstt., SOPVA	011-29571660	upenderbabu@ignou.ac.in			
Dr. Meenakshi Malhotra, External Member		meenakshi.chat@gmail.com			
Dr. Deepti Malhotra, External Member		deeptipm@gmail.com			
Ms. Shikha Chandra, SOMS, Ph.D. Candidate	9310733970	shikhashailank@yahoo.com			
Regional Services Division Committee against	Sexual Harassmen	t (RSDCASH)			
Dr. Bini Toms, Chairperson, Dy. Director, RSD	011-29572407	binitoms@ignou.ac.in			
Dr. Seema Chandok, Dy. Librarian, L&D Div.	011-29571909	schandok@ignou.ac.in			
Ms. Nishi Saxena, AR, NCIDE	011-29572969	nishi@ignou.ac.in			
Ms. Neeru Sayal, EA, RSD	011-29572417	neerusayal115@mail.com			
Ms. Mridula Tandon, (NGO-Sakshi), External Member		mridulatandon@yahoo.com			
RCCASH for Regional Centres					
Members of RSDCASH will recommend the panel of name Vice Chancellor.	es for RCCASH for each I	Regional Centre, and nominated by t			

5	Indira Gandh	i Nat ent Sat	<b>ional</b> tisfacti	<b>Ope</b> on Su	n Univ Irvey	ersity		
Kin	Kind Attention: All Past and Present Students of IGNOU!							
	Now you rank our Performance							
As th and s	Dear Student, As the largest distance education institution in the world. We have always endeavoured to imbibe values and skills for the development of knowledge and competencies. And it is our belief that you as the former							
inval to us	or present student are the best person to judge how far we have succeeded in our efforts. To gain your invaluable impression, we present here a short questionnaire. All you have to do is fill it and maill it back to us. You can also fill this questionnaire online by logging on to www.ignou.ac.in. Your invaluable inputs shall guide us towards a direction where we shall imporve our services and evolve more student-friendly							
study	/ programmes. 				Vice-Chance	ellor, IGNOU.		
	ment No Name							
	ler : M F Age (	· •	low 30					
Yeard	of Enrolment	Year of Co	ompletion					
•	onal Centre e Indicate your satisfaction level by putting a		•					
Serial No.	Questions	Very Satisfied	Satisfied		Dissatisfied	Very Dissatisfied		
1.	Concepts are clearly explained in the printed learning material							
2.	The learning materials were received in time							
3.	Supplementary study material (like video/audio) available							
4.	Academic counsellors explain the concepts clearly							
5.	The counselling sessions were interactive							
6.	Changes in the counselling schedule were communicated to you on time							
7.	Examination procedures were clearly given to you							
8.	Personnel in the study centres are helpful							
9.	Academic counselling sessions are well organised							
10.	Guidance from the Programme Coordinators and Teachers from the School0							
11.	Assignments are returned in time							
12.	Feedback on the assignments helped in clarifying the concepts							
13.	Project proposals are clearly marked and discussed							
14.	Studying in this programme provided the knowledge of the subject							
15.	Results and grade card of the examination were provided on time							
16.	Overall, I am satisfied with the programme							
	After filling cut out this questionnaire and mail it to:							

Programme Coordinator, CNCC-1, SOCE, G-Block, IGNOU, Maidan Garhi, New Delhi-110 068