#### **ME: MECHANICAL ENGINEERING**

Duration: Three Hours Maximum Marks: 100

#### Read the following instructions carefully.

- 1. Do not open the seal of the Question Booklet until you are asked to do so by the invigilator.
- 2. Take out the Optical Response Sheet (ORS) from this Question Booklet without breaking the seal and read the instructions printed on the ORS carefully. If you find that either
  - a. The Question Booklet Code printed at the right hand top corner of this page does not match with the Question Booklet Code at the right hand top corner of the **ORS** or
  - b. The Question Paper Code preceding the Registration number on the **ORS** is not **ME**, then exchange the booklet immediately with a new sealed Question Booklet.
- 3. On the right hand side of the **ORS**, using ONLY a **black ink ballpoint pen**, (i) darken the appropriate bubble under each digit of your registration number and (ii) write your registration number, your name and name of the examination centre and put your signature at the specified location.
- 4. This Question Booklet contains **16** pages including blank pages for rough work. After you are permitted to open the seal, check all pages and report discrepancies, if any, to the invigilator.
- 5. There are a total of 65 questions carrying 100 marks. All these questions are of objective type. Each question has only **one** correct answer. Questions must be answered on the left hand side of the **ORS** by darkening the appropriate bubble (marked A, B, C, D) using ONLY a **black ink ballpoint pen** against the question number. **For each question darken the bubble of the correct answer**. More than one answer bubbled against a question will be treated as an incorrect response.
- 6. Since bubbles darkened by the black ink ballpoint pen **cannot** be erased, candidates should darken the bubbles in the ORS **very carefully**.
- 7. Questions Q.1 Q.25 carry 1 mark each. Questions Q.26 Q.55 carry 2 marks each. The 2 marks questions include two pairs of common data questions and two pairs of linked answer questions. The answer to the second question of the linked answer questions depends on the answer to the first question of the pair. If the first question in the linked pair is wrongly answered or is not attempted, then the answer to the second question in the pair will not be evaluated.
- 8. Questions Q.56-Q.65 belong to General Aptitude (GA) section and carry a total of 15 marks. Questions Q.56-Q.60 carry 1 mark each, and questions Q.61-Q.65 carry 2 marks each.
- 9. Questions not attempted will result in zero mark and wrong answers will result in **NEGATIVE** marks. For all 1 mark questions, ½ mark will be deducted for each wrong answer. For all 2 marks questions, ¾ mark will be deducted for each wrong answer. However, in the case of the linked answer question pair, there will be negative marks only for wrong answer to the first question and no negative marks for wrong answer to the second question.
- 10. Calculator is allowed whereas charts, graph sheets or tables are **NOT** allowed in the examination hall.
- 11. Rough work can be done on the Question Booklet itself. Blank pages are provided at the end of the Question Booklet for rough work.
- 12. Before the start of the examination, write your name and registration number in the space provided below using a black ink ballpoint pen.

Name					
Registration Number	ME				

ME-B 1/16

# Q.1 to Q.25 carry one mark each.

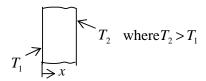
Q.1	Choose the <b>CORRECT</b> set of functions, which are linearly dependent.						
	(A) $\sin x$ , $\sin^2 x$ and $\cos^2 x$ (C) $\cos 2x$ , $\sin^2 x$ and $\cos^2 x$		(B) $\cos x$ , $\sin x$ and $\tan x$ (D) $\cos 2x$ , $\sin x$ and $\cos x$				
Q.2	Let X be a normal random variable with mean 1 and variance 4. The probability $P\{X < 0\}$ is						
	(A) 0.5 (C) greater than 0.5 ar	nd less than 1.0	(B) greater than zero and less than 0.5 (D) 1.0				
Q.3	A planar closed kinematic chain is formed with rigid links $PQ = 2.0  m$ , $QR = 3.0  m$ , $RS = 2.5  m$ and $SP = 2.7  m$ with all revolute joints. The link to be fixed to obtain a double rocker (rocker-rocker) mechanism is						
	(A) PQ	(B) QR	(C) RS	(D) SP			
Q.4	If two nodes are observed at a frequency of 1800 <i>rpm</i> during whirling of a simply supported lor slender rotating shaft, the first critical speed of the shaft in <i>rpm</i> is						
	(A) 200	(B) 450	(C) 600	(D) 900			
Q.5	2.5 A long thin walled cylindrical shell, closed at both the ends, is subjected to an internal proof the hoop stress (circumferential stress) to longitudinal stress developed in the she						
	(A) 0.5	(B) 1.0	(C) 2.0	(D) 4.0			
Q.6	A cylinder contains 5 $m^3$ of an ideal gas at a pressure of 1 $bar$ . This gas is compressed in reversible isothermal process till its pressure increases to 5 $bar$ . The work in $kJ$ required for thi process is						
	(A) 804.7	(B) 953.2	(C) 981.7	(D) 1012.2			
Q.7	wall with the boundary	y surfaces ( $x=0$ and $x=L$		$(0 \le x \le L)$ , through a plane tures of $0^{\circ}C$ and $100^{\circ}C$ . Heat attement.			
	(B) The maximum ten (C) The temperature d	perature inside the wall istribution is linear with	the surface at $100^{\circ}C$ to must be greater than 10 in the wall. about the mid-plane of t	0° <i>C</i> .			
Q.8	In order to have maximum power from a Pelton turbine, the bucket speed must be						
	(A) equal to the jet spe (C) equal to twice the		(B) equal to half of the (D) independent of the	v -			
Q.9	For a ductile material, toughness is a measure of						
	<ul><li>(A) resistance to scrate</li><li>(C) ability to absorb en</li></ul>	•	(B) ability to absorb en (D) resistance to inden				

ME-B 2/16

3/16

Q.10	A cube shaped casting solidifies in 5 <i>min</i> . The solidification time in <i>min</i> for a cube of material, which is 8 times heavier than the original casting, will be				n min for a cube of the same			
	(A) 10 (B) 20		(C) 24	(D) 40				
Q.11	A steel bar 200 mm in diameter is turned at rotational speed of the workpiece is 160 rpm							
	(A) 160		(B) 167.6	(C) 1600	(D) 1675.5			
Q.12	Customers arrive at a ticket counter at a rate arrival. The average time taken for issuing a Poisson process and service times are expoin <i>min</i> is			ticket is 1 min. Assuming	g that customer arrivals form a			
	(A) 3		(B) 4	(C) 5	(D) 6			
Q.13	In simple exponential smoothing forecast information, the smoothing constant must be				veightage to recent demand			
	(A) -1		(B) zero	(C) 0.5	(D) 1.0			
Q.14			th 2 <i>mm</i> and thread and of the best size wire in		ts pitch diameter using 3-wire			
	(A) 0.86	6	(B) 1.000	(C) 1.154	(D) 2.000			
Q.15	Match th	e CORRECT	pairs.					
	Ī	D	rocesses	Characteristics /	Applications			
		P. Friction W		Characteristics / Applications 1. Non-consumable electrode				
	-	Q. Gas Metal		2. Joining of thick plates				
	-		nert Gas Welding	3. Consumable electrode wire				
	<u> </u>	S. Electroslag	-	4. Joining of cylindrical dissimilar materials				
		Q-3, R-1, S-2 Q-3, R-4, S-1		(B) P-4, Q-2, R-3, S-1 (D) P-2, Q-4, R-1, S-3				
Q.16	6 In a rolling process, the state of stress of the material undergoing deformation is							
	(A) pure	compression		(B) pure shear				
	_	pression and sl	near	(D) tension and shear				
	. ,			· · ·				

Q.17 Consider one-dimensional steady state heat conduction, without heat generation, in a plane wall; with boundary conditions as shown in the figure below. The conductivity of the wall is given by  $k = k_0 + bT$ ; where  $k_0$  and b are positive constants, and T is temperature.



As x increases, the temperature gradient (dT/dx) will

- (A) remain constant
- (B) be zero
- (C) increase
- (D) decrease

Q.18 The pressure, dry bulb temperature and relative humidity of air in a room are 1 bar, 30°C and 70%, respectively. If the saturated steam pressure at  $30^{\circ}C$  is 4.25 kPa, the specific humidity of the room air in kg water vapour/kg dry air is

- (A) 0.0083
- (B) 0.0101
- (C) 0.0191
- (D) 0.0232

Q.19 For steady, fully developed flow inside a straight pipe of diameter D, neglecting gravity effects, the pressure drop  $\Delta p$  over a length L and the wall shear stress  $\tau_w$  are related by

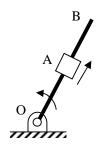
$$(A) \ \tau_{w} = \frac{\Delta p \, D}{4 \, L}$$

(A) 
$$\tau_w = \frac{\Delta p D}{4L}$$
 (B)  $\tau_w = \frac{\Delta p D^2}{4L^2}$  (C)  $\tau_w = \frac{\Delta p D}{2L}$  (D)  $\tau_w = \frac{4\Delta p L}{D}$ 

(C) 
$$\tau_w = \frac{\Delta p \, L}{2L}$$

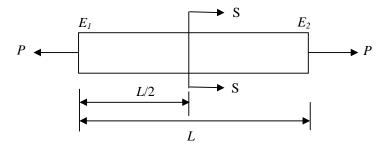
(D) 
$$\tau_w = \frac{4\Delta pL}{D}$$

Q.20 A link OB is rotating with a constant angular velocity of 2 rad/s in counter clockwise direction and a block is sliding radially outward on it with an uniform velocity of 0.75 m/s with respect to the rod, as shown in the figure below. If OA = 1 m, the magnitude of the absolute acceleration of the block at location A in  $m/s^2$  is



- (A) 3
- (B) 4
- (C)5
- (D) 6

- Two threaded bolts A and B of same material and length are subjected to identical tensile load. If Q.21 the elastic strain energy stored in bolt A is 4 times that of bolt B and the mean diameter of bolt A is 12 mm, the mean diameter of bolt B in mm is
  - (A) 16
- (B) 24
- (C)36
- (D) 48
- Q.22 A rod of length L having uniform cross-sectional area A is subjected to a tensile force P as shown in the figure below. If the Young's modulus of the material varies linearly from  $E_1$  to  $E_2$  along the length of the rod, the normal stress developed at the section-SS is



Q.23 Match the **CORRECT** pairs.

Numerical Integration Scheme	Order of Fitting Polynomial
P. Simpson's 3/8 Rule	1. First
Q. Trapezoidal Rule	2. Second
R. Simpson's 1/3 Rule	3. Third

- (A) P-2, Q-1, R-3
- (B) P-3, Q-2, R-1
- (C) P-1, Q-2, R-3 (D) P-3, Q-1, R-2
- The partial differential equation  $\frac{\partial u}{\partial t} + u \frac{\partial u}{\partial x} = \frac{\partial^2 u}{\partial x^2}$  is a Q.24
  - (A) linear equation of order 2
- (B) non-linear equation of order 1
- (C) linear equation of order 1
- (D) non-linear equation of order 2
- Q.25 The eigenvalues of a symmetric matrix are all
  - (A) complex with non-zero positive imaginary part.
  - (B) complex with non-zero negative imaginary part.
  - (C) real.
  - (D) pure imaginary.

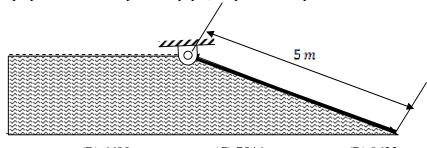
# Q.26 to Q.55 carry two marks each.

- The solution to the differential equation  $\frac{d^2u}{dx^2} k\frac{du}{dx} = 0$  where k is a constant, subjected to the 0.26 boundary conditions u(0) = 0 and u(L) = U, is
  - (A)  $u = U \frac{x}{I}$

(B)  $u = U\left(\frac{1 - e^{kx}}{1 - e^{kL}}\right)$ 

(C)  $u = U \left( \frac{1 - e^{-kx}}{1 - e^{-kL}} \right)$ 

- (D)  $u = U \left( \frac{1 + e^{kx}}{1 + e^{kL}} \right)$
- The value of the definite integral  $\int_1^e \sqrt{x} \ln(x) dx$  is
- (A)  $\frac{4}{9}\sqrt{e^3} + \frac{2}{9}$  (B)  $\frac{2}{9}\sqrt{e^3} \frac{4}{9}$  (C)  $\frac{2}{9}\sqrt{e^3} + \frac{4}{9}$  (D)  $\frac{4}{9}\sqrt{e^3} \frac{2}{9}$
- The probability that a student knows the correct answer to a multiple choice question is  $\frac{2}{3}$ . If the Q.28 student does not know the answer, then the student guesses the answer. The probability of the guessed answer being correct is  $\frac{1}{4}$ . Given that the student has answered the question correctly, the conditional probability that the student knows the correct answer is
  - (A)  $\frac{2}{3}$
- (B)  $\frac{3}{4}$
- (C)  $\frac{5}{6}$
- (D)  $\frac{8}{9}$
- Q.29 The pressure, temperature and velocity of air flowing in a pipe are 5 bar, 500 K and 50 m/s, respectively. The specific heats of air at constant pressure and at constant volume are 1.005 kJ/kgK and 0.718 kJ/kgK, respectively. Neglect potential energy. If the pressure and temperature of the surroundings are 1 bar and 300 K, respectively, the available energy in kJ/kg of the air stream is
  - (A) 170
- (B) 187
- (C) 191
- (D) 213
- A hinged gate of length 5 m, inclined at 30° with the horizontal and with water mass on its left, is Q.30 shown in the figure below. Density of water is  $1000 \, kg/m^3$ . The minimum mass of the gate in kg per unit width (perpendicular to the plane of paper), required to keep it closed is



- (A) 5000
- (B) 6600
- (C)7546
- (D) 9623

Q.31	Two large diffu	ca gray paralla	l nlatac canarat	ted by a small dist	ance have s	urface temperatures of		
Q.31	Two large diffuse gray parallel plates, separated by a small distance, have sure $400 \text{ K}$ and $300 \text{ K}$ . If the emissivities of the surfaces are 0.8 and the Stefan-Bo $5.67 \times 10^{-8} \text{W/m}^2 \text{K}^4$ , the net radiation heat exchange rate in $k\text{W/m}^2$ between the t			Boltzmann constant is				
	(A) 0.66	(B) 0.7	9	(C) 0.99	(D) 3	3.96		
Q.32	A simply supported beam of length $\sin (3 \pi x/L) Nm^{-1}$ , where the distance x is n vertical reaction force in N at the left support		easured from the					
	(A) zero	(B) <i>L</i> /	$3\pi$	(C) $L/\pi$	(D) 2	$2L/\pi$		
Q.33	A bar is subjected to fluctuating tensile load from 20 kN to 100 kN. The material of 240 MPa and endurance limit in reversed bending is 160 MPa. According principle, the area of cross-section in mm <sup>2</sup> of the bar for a factor of safety of				MPa. Accor	ding to the Soderberg		
	(A) 400	(B) 600	)	(C) 750	(D) 1	000		
Q.34	A single degree of freedom system having mass 1 $kg$ and stiffness 10 $kN/m$ initially at rest subjected to an impulse force of magnitude 5 $kN$ for $10^{-4}$ seconds. The amplitude in $mm$ of t resulting free vibration is							
	(A) 0.5	(B) 1.0		(C) 5.0	(D) 1	0.0		
Q.35	During the electrochemical machining (ECM) of iron (atomic weight = 56, valency = 2) at current of 1000 A with 90% current efficiency, the material removal rate was observed to be 0.26 $gm/s$ . If Titanium (atomic weight = 48, valency = 3) is machined by the ECM process at the current of 2000 A with 90% current efficiency, the expected material removal rate in $gm/s$ will be							
	(A) 0.11	(B) 0.2		(C) 0.30	(D) (			
Q.36	Cylindrical pins of $25^{+0.020}_{+0.010}$ mm diameter are electroplated in a shop. Thickness of the plating $30^{\pm2.0}$ micron. Neglecting gage tolerances, the size of the GO gage in mm to inspect the plate components is							
	(A) 25.042	(B) 25.	052	(C) 25.074	(D) 2	25.084		
Q.37	A linear programming problem is shown below.							
		Maximize	3x + 7y					
		Subject to	$3x + 7y \le 10$ $4x + 6y \le 8$ $x, y \ge 0$					
	It has		, ) = -					
	<ul><li>(A) an unbounded objective function.</li><li>(C) exactly two optimal solutions.</li></ul>			<ul><li>(B) exactly one optimal solution.</li><li>(D) infinitely many optimal solutions.</li></ul>				
Q.38	In a CAD package, mirror image of a 2D point P(5,10) is to be obtained about a line whi through the origin and makes an angle of 45° counterclockwise with the X-axis. The coord the transformed point will be							
	(A)(7.5,5)	(B) (10	), 5)	(C)(7.5, -5)	(D) (	10, -5)		

ME-B 7/16

Two cutting tools are being compared for a machining operation. The tool life equations are: Q.39

> $VT^{1.6} = 3000$ Carbide tool:  $VT^{0.6} = 200$ HSS tool:

where V is the cutting speed in m/min and T is the tool life in min. The carbide tool will provide higher tool life if the cutting speed in *m/min* exceeds

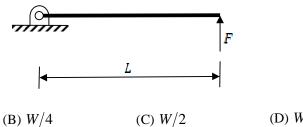
(A) 15.0

(B) 39.4

(C)49.3

(D) 60.0

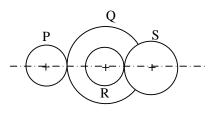
A pin jointed uniform rigid rod of weight W and length L is supported horizontally by an external force F as shown in the figure below. The force F is suddenly removed. At the instant of force removal, the magnitude of vertical reaction developed at the support is



(A) zero

(D) W

Q.41 A compound gear train with gears P, Q, R and S has number of teeth 20, 40, 15 and 20, respectively. Gears O and R are mounted on the same shaft as shown in the figure below. The diameter of the gear Q is twice that of the gear R. If the module of the gear R is 2 mm, the center distance in mm between gears P and S is



(A) 40

(B) 80

(C) 120

(D) 160

A flywheel connected to a punching machine has to supply energy of 400 Nm while running at a mean angular speed of 20 rad/s. If the total fluctuation of speed is not to exceed  $\pm 2\%$ , the mass moment of inertia of the flywheel in  $kg-m^2$  is

(A) 25

(B) 50

(C) 100

(D) 125

Q.43 A steel ball of diameter 60 mm is initially in thermal equilibrium at 1030°C in a furnace. It is suddenly removed from the furnace and cooled in ambient air at 30°C, with convective heat transfer coefficient  $h = 20 \text{ W/m}^2 \text{K}$ . The thermo-physical properties of steel are: density  $\rho = 7800 \text{ kg/m}^3$ , conductivity k = 40 W/mK and specific heat c = 600 J/kgK. The time required in seconds to cool the steel ball in air from  $1030^{\circ}C$  to  $430^{\circ}C$  is

(A) 519

(B) 931

(C) 1195

(D) 2144

9/16

Q.44	Water is coming out from a tap and falls vertically downwards. At the tap opening, the stream
	diameter is 20 mm with uniform velocity of 2 m/s. Acceleration due to gravity is 9.81 m/s <sup>2</sup> .
	Assuming steady, inviscid flow, constant atmospheric pressure everywhere and neglecting
	curvature and surface tension effects, the diameter in $mm$ of the stream 0.5 $m$ below the tap is
	approximately

(A) 10 (B) 15 (C) 20 (D) 25

Q.45 Specific enthalpy and velocity of steam at inlet and exit of a steam turbine, running under steady state, are as given below:

The rate of heat loss from the turbine per kg of steam flow rate is 5 kW. Neglecting changes in potential energy of steam, the power developed in kW by the steam turbine per kg of steam flow rate, is

(A) 901.2 (B) 911.2 (C) 17072.5 (D) 17082.5

Q.46 The function f(t) satisfies the differential equation  $\frac{d^2 f}{dt^2} + f = 0$  and the auxiliary

conditions, f(0) = 0,  $\frac{df}{dt}(0) = 4$ . The Laplace transform of f(t) is given by

(A)  $\frac{2}{s+1}$  (B)  $\frac{4}{s+1}$  (C)  $\frac{4}{s^2+1}$  (D)  $\frac{2}{s^4+1}$ 

Q.47 The following surface integral is to be evaluated over a sphere for the given steady velocity vector field  $F = x\mathbf{i} + y\mathbf{j} + z\mathbf{k}$  defined with respect to a Cartesian coordinate system having  $\mathbf{i}$ ,  $\mathbf{j}$  and  $\mathbf{k}$  as unit base vectors.

$$\iint_{S} \frac{1}{4} (\boldsymbol{F}.\boldsymbol{n}) \, dA$$

where S is the sphere,  $x^2 + y^2 + z^2 = 1$  and n is the outward unit normal vector to the sphere. The value of the surface integral is

(A)  $\pi$  (B)  $2\pi$  (C)  $3\pi/4$  (D)  $4\pi$ 

ME-B

## **Common Data Questions**

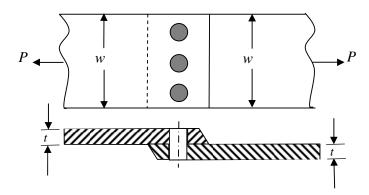
#### Common Data for Questions 48 and 49:

Water (specific heat,  $c_p = 4.18 \ kJ/kgK$ ) enters a pipe at a rate of 0.01 kg/s and a temperature of 20°C. The pipe, of diameter 50 mm and length 3 m, is subjected to a wall heat flux  $q_W''$  in  $W/m^2$ :

- Q.48 If  $q_w'' = 2500x$ , where x is in m and in the direction of flow (x = 0 at the inlet), the bulk mean temperature of the water leaving the pipe in  ${}^{\circ}C$  is
  - (A) 42
- (B) 62
- (C)74
- (D) 104
- Q.49 If  $q_W'' = 5000$  and the convection heat transfer coefficient at the pipe outlet is 1000  $W/m^2K$ , the temperature in °C at the inner surface of the pipe at the outlet is
  - (A)71
- (B) 76
- (C) 79
- (D) 81

#### Common Data for Questions 50 and 51:

A single riveted lap joint of two similar plates as shown in the figure below has the following geometrical and material details.



width of the plate w = 200 mm, thickness of the plate t = 5 mm, number of rivets n = 3, diameter of the rivet  $d_r = 10$  mm, diameter of the rivet hole  $d_h = 11$  mm, allowable tensile stress of the plate  $\sigma_p = 200$  MPa, allowable shear stress of the rivet  $\sigma_s = 100$  MPa and allowable bearing stress of the rivet  $\sigma_c = 150$  MPa.

- Q.50 If the rivets are to be designed to avoid crushing failure, the maximum permissible load P in kN is
  - (A) 7.50
- (B) 15.00
- (C) 22.50
- (D) 30.00
- Q.51 If the plates are to be designed to avoid tearing failure, the maximum permissible load P in kN is
  - (A) 83
- (B) 125
- (C) 167
- (D) 501

### **Linked Answer Questions**

#### Statement for Linked Answer Questions 52 and 53:

In a simple Brayton cycle, the pressure ratio is 8 and temperatures at the entrance of compressor and turbine are 300 K and 1400 K, respectively. Both compressor and gas turbine have isentropic efficiencies equal to 0.8. For the gas, assume a constant value of  $c_p$  (specific heat at constant pressure) equal to 1 kJ/kgK and ratio of specific heats as 1.4. Neglect changes in kinetic and potential energies.

- Q.52 The power required by the compressor in kW/kg of gas flow rate is
  - (A) 194.7
- (B) 243.4
- (C) 304.3
- (D) 378.5
- Q.53 The thermal efficiency of the cycle in percentage (%) is
  - (A) 24 8
- (B) 38.6
- (C) 44.8
- (D) 53.1

#### **Statement for Linked Answer Questions 54 and 55:**

In orthogonal turning of a bar of 100 mm diameter with a feed of 0.25 mm/rev, depth of cut of 4 mm and cutting velocity of 90 m/min, it is observed that the main (tangential) cutting force is perpendicular to the friction force acting at the chip-tool interface. The main (tangential) cutting force is 1500 N.

- Q.54 The orthogonal rake angle of the cutting tool in *degree* is
  - (A) zero
- (B) 3.58
- (C) 5
- (D) 7.16
- Q.55 The normal force acting at the chip-tool interface in N is
  - (A) 1000
- (B) 1500
- (C) 2000
- (D) 2500

# General Aptitude (GA) Questions

## Q.56 to Q.60 carry one mark each.

Q.56 Which one of the following options is the closest in meaning to the word given below?

Nadir

- (A) Highest
- (B) Lowest
- (C) Medium
- (D) Integration

Q.57 Complete the sentence:

Universalism is to particularism as diffuseness is to \_\_\_\_\_

- (A) specificity
- (B) neutrality
- (C) generality
- (D) adaptation

Q.58 What will be the maximum sum of 44, 42, 40, .....?

- (A) 502
- (B) 504
- (C) 506
- (D) 500

Q.59 Were you a bird, you \_\_\_\_\_\_ in the sky.

- (A) would fly
- (B) shall fly
- (C) should fly
- (D) shall have flown

Q.60 Choose the grammatically **INCORRECT** sentence:

- (A) He is of Asian origin.
- (B) They belonged to Africa.
- (C) She is an European.
- (D) They migrated from India to Australia.

## Q. 61 to Q. 65 carry two marks each.

Q.61 Find the sum of the expression

$$\frac{1}{\sqrt{1} + \sqrt{2}} + \frac{1}{\sqrt{2} + \sqrt{3}} + \frac{1}{\sqrt{3} + \sqrt{4}} + \dots + \frac{1}{\sqrt{80} + \sqrt{81}}$$
(A) 7 (B) 8 (C) 9

- Q.62 Out of all the 2-digit integers between 1 and 100, a 2-digit number has to be selected at random. What is the probability that the selected number is not divisible by 7?
  - (A) 13/90
- (B) 12/90
- (C) 78/90
- (D) 77/90

(D) 10

Q.63 After several defeats in wars, Robert Bruce went in exile and wanted to commit suicide. Just before committing suicide, he came across a spider attempting tirelessly to have its net. Time and again, the spider failed but that did not deter it to refrain from making attempts. Such attempts by the spider made Bruce curious. Thus, Bruce started observing the near-impossible goal of the spider to have the net. Ultimately, the spider succeeded in having its net despite several failures. Such act of the spider encouraged Bruce not to commit suicide. And then, Bruce went back again and won many a battle, and the rest is history.

Which of the following assertions is best supported by the above information?

- (A) Failure is the pillar of success.
- (B) Honesty is the best policy.
- (C) Life begins and ends with adventures.
- (D) No adversity justifies giving up hope.
- Q.64 A tourist covers half of his journey by train at 60 km/h, half of the remainder by bus at 30 km/h and the rest by cycle at 10 km/h. The average speed of the tourist in km/h during his entire journey is
  - (A) 36
- (B) 30
- (C) 24
- (D) 18
- Q.65 The current erection cost of a structure is *Rs.* 13,200. If the labour wages per day increase by 1/5 of the current wages and the working hours decrease by 1/24 of the current period, then the new cost of erection in *Rs.* is
  - (A) 16,500
- (B) 15,180
- (C) 11,000
- (D) 10,120

## END OF THE QUESTION PAPER

ME-B 13/16

# **Space for Rough Work**

ME-B 14/16

# **Space for Rough Work**

ME-B 15/16

# Space for Rough Work

ME-B 16/16